

Catchment Summary - Chough Brentwood



	Over GB Average							VVI - VVAIKUIII	e, **DT= Drivetir
Around GB Average			Catchment Size (Counts)			Index vs GB Average			
	Under GB Average			10 min WT*	20 min WT*	20 min DT**	10 min WT*	20 min WT*	20 min DT*
	Population			2 200	7 202	279.665	62	F0	100
	Population			3,309	7,292	378,665	63	50 s 18+ index is based or	100
	Adults 18+			2,507	5,721	291,119	58	32	97
	Competition Pubs			1	1	199	7	3	55
	Adults 18+ per Compe	tition Pub		2,507	5,721	1,463	304	693	177
	% Adults Likely to Drin	ık		82.2%	84.5%	83.3%	100	102	101
	Low			17.3%	8.2%	16.0%	67	32	62
Affluence	Medium			48.5%	28.2%	39.5%	123	72	100
	High			34.2%	63.5%	43.6%	102	189	130
ence does not include Not Priva				0		0.5.5			
	18-24			202	460	25,825	75	78	84
And Burfile	25-34			462	839	48,917	105	87	97
Age Profile	35-44			469	909	51,739	110	97	106
	45-64 65+			846 528	2,066 1,447	96,085 68,553	100 83	111 104	99 95
18-24 25-34 ■ 10 r	35-44 45-64 65+ min WT*	1,500 -	18-24 25-	34 35-44 45 20 min WT*	-64 65+	60,000 - 40,000 - 20,000 - 0	25-34 3 ■ 20 min	35-44 45-64 DT**	1 65+
				Catchment Size (Counts)			Index vs GB Average		
				10 min WT*	20 min WT*	20 min DT**	10 min WT*	20 min WT*	20 min DT
Gender	Male			1,528 (46%)	3,442 (47%)	183,869 (49%)	93	95	98
	Female			1,781 (54%)	3,850 (53%)	194,796 (51%)	106	104	102
	Employed: Full-time			1,020 (43%)	2,246 (43%)	115,711 (44%)	104	104	105
	Employed: Part-time			302 (13%)	655 (13%)	35,497 (13%)	99	97	103
	Self employed			302 (13%)	628 (12%)	27,938 (11%)	134	126	110
Economic Status									
(16-74)					108 (2%)		113	87	99
	Unemployed Retired			63 (3%) 279 (12%)	108 (2%) 747 (14%)	6,232 (2%) 36,926 (14%)	113 86	87 104	99 101

See the Glossary page for further information on the above variables

Other

Total Worker Count

388 (16%)

212

828 (16%)

825

43,326 (16%)

158,636

84

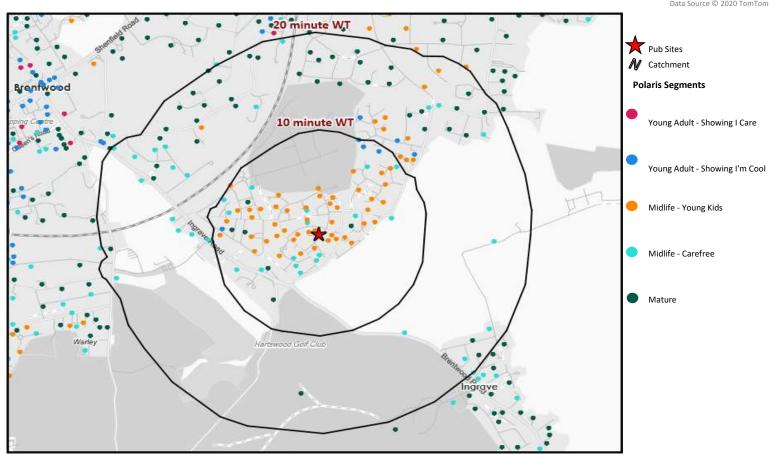
81

83





© 2023 CACI Limited and all other applicable third party notices (Acorn) can be found at www.caci.co.



Polaris Profile by Catchment

*WT= Walktime, **DT= Drivetime

	Population Count			Index vs GB average					
Polaris Segment	10 min WT*	20 min WT*	20 min DT**	10 min WT*	20 min WT*	20 min DT**			
Young Adult - Showing I Care	0	0	7,581	0	0	29			
Young Adult - Showing I'm Cool	37	413	25,696	16	78	96			
Midlife - Young Kids	1,747	2,374	105,382	222	132	115			
Midlife - Carefree	565	1,189	67,907	107	99	111			
Mature	158	1,745	82,136	23	109	101			
Not Private Households	0	0	2,417	0	0	58			
Total	2.507	5.721	291.119			•			

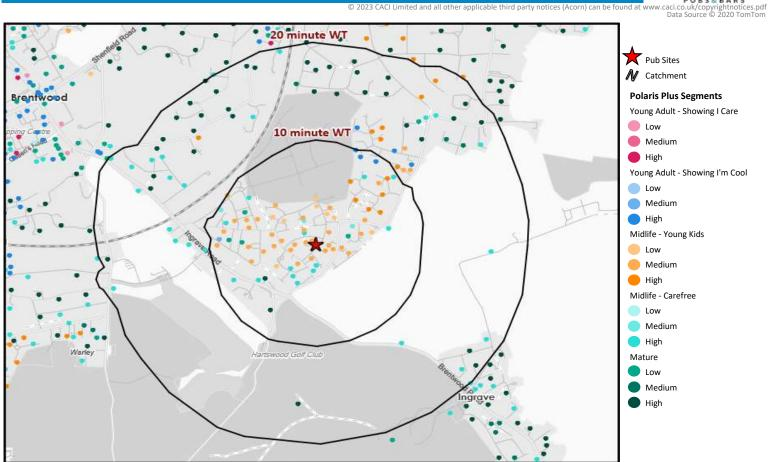




© 2023 CACI Limited and all other applicable third party notices (Acorn) can be found at www.caci.co







Polaris Plus Profile by Catchment

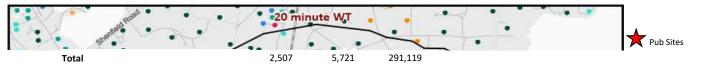
*WT= Walktime, **DT= Drivetime

					vvi – vvaiktiiii	c, DI-DIIVELIIII		
	F	Population Count			Index vs GB average			
Polaris Plus Segment	10 min WT*	20 min WT*	20 min DT**	10 min WT*	20 min WT*	20 min DT**		
Young Adult - Showing I Care								
Low	0	0	1,433	0	0	12		
Medium	0	0	0	0	0	0		
High	0	0	6,148	0	0	63		
Young Adult - Showing I'm Cool								
Low	0	0	0	0	0	0		
Medium	37	37	5,446	40	17	51		
High	0	376	20,250	0				
Midlife - Young Kids								
Low	320	320	23,960	115	50	74		
	1,071	1,340	68,789		157			
High	356	714	12,633		232	81		
Midlife - Carefree								
Low	0	0	4,405	0	0	45		
	108	108	7,872	64	28	40		
High	457	1,081	55,630		173			
Mature								
Low	114	151	16,847	77	44	97		
Medium	0	130	32,965	0	18	89		
High	44	1,464	32,324	19	273	118		
Not Private Households	0	0	2.417	0	0	58		





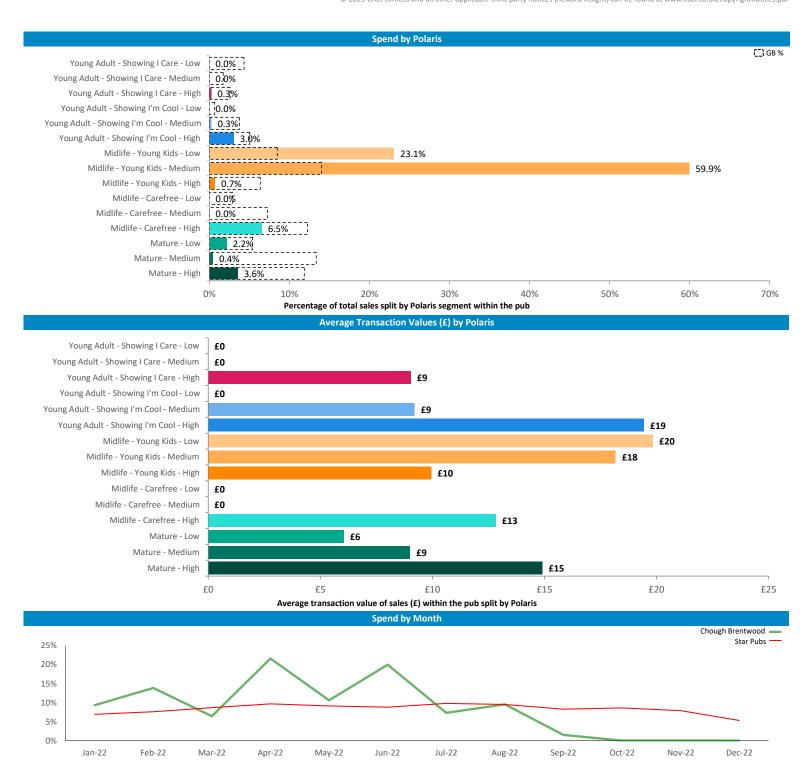
© 2023 CACI Limited and all other applicable third party notices (Acorn) can be found at www



Transactional Data Summary - Chough Brentwood



© 2023 CACI Limited and all other applicable third party notices (Reward Insight) can be found at www.caci.co.uk/copyrightnotices.pd






Mobile Data Summary - Chough Brentwood



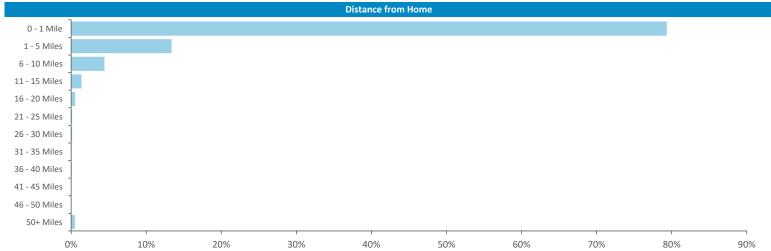
© 2023 CACI Limited and all other applicable third party notices (©2022, Digital Envoy. All Rights Reserved) can be found at www




Time of day and day of week busyness from within a 60m radius of the pub calculated using GPS data



Seasonality of footfall from within 60m of the pub. Over 100 index indicates it is busier than average



Illustrates how far those seen within 60m of the pub have travelled from their home location to get there

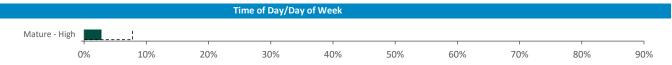




Mobile Data Summary - Chough Brentwood



© 2023 CACI Limited and all other applicable third party notices (©2022, Digital Envoy. All Rights Reserved) can be found at www.caci.co.uk/copyrightnotices.pd



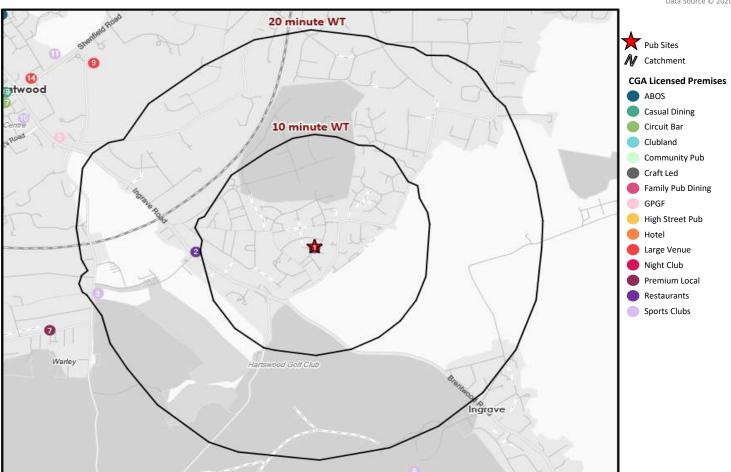
Polaris profile of people passing within 60m of the pub, these represent the potential customers walking past the door



CGA Summary - Chough Brentwood



© 2023 CACI Limited and all other applicable third party notices (CGA) can be found at www.caci.co.uk/copyrightnotices.pd



	Nearest 20 Pubs								
Ref.	. Name	Postcode	Operator	Segment	Distance (miles)				
1	Chough	CM13 2BG	Star Pubs & Bars	Premium Local	0.0				
2	Masons	CM13 2AA	Independent Free	Restaurants	0.4				
3	Brentwood Rugby Club	CM14 5AE	Independent Free	Sports Clubs	0.7				
3	Brentwood Bowling Club	CM14 5AE	Independent Free	Sports Clubs	0.7				
3	Hartswood Golf Club	CM14 5AE	Independent Free	Sports Clubs	0.7				
6	Thorndon Park Golf Club	CM13 3RH	Independent Free	Sports Clubs	0.9				
7	Brave Nelson	CM14 5AL	Wellington	Premium Local	0.9				
8	Toby Carvery	CM15 8DZ	Mitchells & Butlers	GPGF	0.9				
9	Brentwood School Sports Centre	CM15 8EQ	Independent Free	Large Venue	1.0				
10	Cathedral Social Club	CM15 8AT	Independent Free	Sports Clubs	1.1				
11	Brentwood Tennis Club	CM15 8AJ	Independent Free	Sports Clubs	1.1				
11	Shenfield Cricket Club	CM15 8AJ	Independent Free	Sports Clubs	1.1				
11	Brentwood Cricket	CM15 8AJ	Independent Free	Sports Clubs	1.1				
14	Hermit Club	CM15 8AG	Independent Free	Sports Clubs	1.1				
14	Old House	CM15 8AG	Independent Free	Large Venue	1.1				
16	Spread Eagle	CM14 4HD	Punch Pub Company	Circuit Bar	1.1				
17	Dairyman	CM14 4AB	Wetherspoons GB	Circuit Bar	1.1				
18	Tandoori Nights	CM15 8JU	Independent Free	Restaurants	1.2				
19	Wildwood	CM14 4RG	Tasty	Casual Dining	1.2				
19	Pizza Express	CM14 4RG	Hony Capital	Casual Dining	1.2				