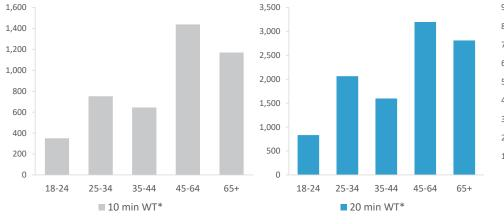
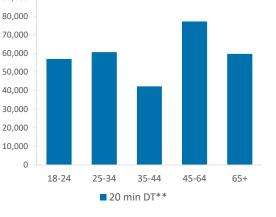


Catchment Summary - Woodloes Tavern Warwick



Over GB Average *WT= Walktime, **DT= Drivetime **Catchment Size (Counts)** Around GB Average Index vs GB Average Under GB Average 10 min WT* 20 min WT* 20 min DT** 10 min WT* 20 min WT* 20 min DT** Population 5,380 12,846 364,436 102 88 96 Population & Adults 18+ index is based on all pubs Adults 18+ 4,356 10,505 296,744 100 59 99 **Competition Pubs** 11 327 34 90 1 Adults 18+ per Competition Pub 4,356 955 907 116 110 % Adults Likely to Drink 83.2% 83.5% 82.9% 101 101 101 21.5% 17.5% 23.7% 84 92 Low Affluence 56.3% 40.3% 32.4% 102 Medium 82 High 22.2% 39.7% 41.9% 118 *Affluence does not include Not Private Households 18-24 350 832 56,998 80 80 25-34 752 2,065 60,654 105 Age Profile 35-44 645 1,599 42,234 93 97 90 45-64 1,439 3,197 77,142 105 97 83 65+ 1,170 2,812 59,716 114 115 86 90,000





		Catchment Size (Counts)			Index vs GB Average		
		10 min WT*	20 min WT*	20 min DT**	10 min WT*	20 min WT*	20 min DT**
Gender	Male	2,599 (48%)	6,350 (49%)	186,261 (51%)	98	100	103
Genuer	Female	2,781 (52%)	6,496 (51%)	178,175 (49%)	102	100	97
	Employed: Full-time	1,876 (48%)	4,600 (49%)	110,573 (40%)	115	119	97
	Employed: Part-time	621 (16%)	1,335 (14%)	31,001 (11%)	122	110	87
Economic Status	Self employed	276 (7%)	723 (8%)	23,271 (9%)	74	81	89
(16-74)	Unemployed	82 (2%)	192 (2%)	5,585 (2%)	88	87	86
	Retired	548 (14%)	1,242 (13%)	32,555 (12%)	101	97	86
	Other	524 (13%)	1,237 (13%)	70,747 (26%)	68	67	
		_					
	Total Worker Count	3,349	8,127	176,489			

See the Glossary page for further information on the above variables

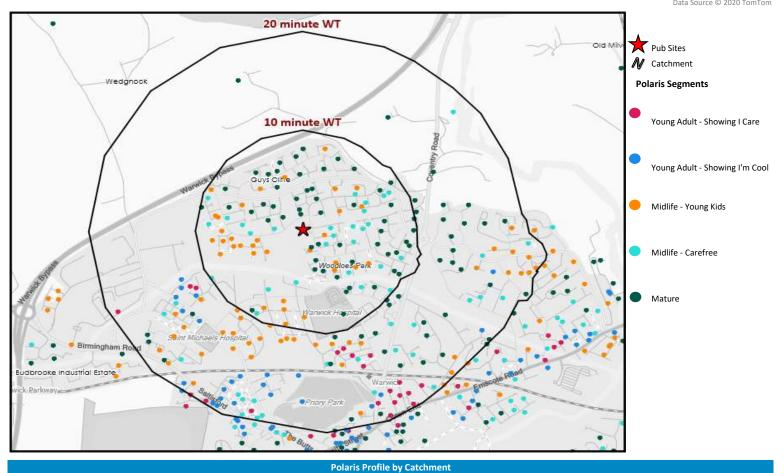
Powered by InSite www.caci.co.uk



Polaris Summary - Woodloes Tavern Warwick

ww.caci.co.uk/copyrightnotices.pdf Data Source @ 2020 TomTom

© 2023 CACI Limited and all other applicable third party notices (Acorn) can be found at www.caci.c



					*WT= Walktime	e, **DT= Drivetime	
	Population Count			Index vs GB average			
Polaris Segment	10 min WT*	20 min WT*	20 min DT**	10 min WT*	20 min WT*	20 min DT**	
Young Adult - Showing I Care	2	870	57,204	1	93	216	
Young Adult - Showing I'm Cool	0	1,115	28,815	0	115	106	
Midlife - Young Kids	1,723	3,255	69,705	126	99	75	
Midlife - Carefree	813	1,969	56,884	89	89	91	
Mature	1,818	3,033	78,310	149	103	94	
Not Private Households	0	263	5,826	0	174	137	
Total	4,356	10,505	296,744				





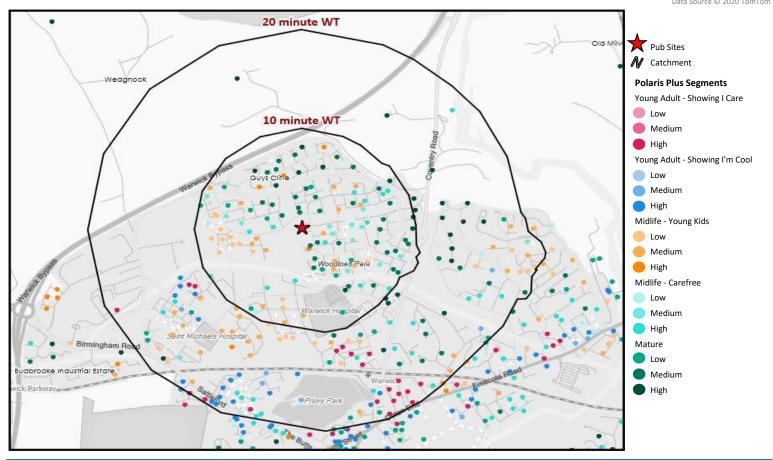




Polaris Summary - Woodloes Tavern Warwick



© 2023 CACI Limited and all other applicable third party notices (Acorn) can be found at www.caci.co

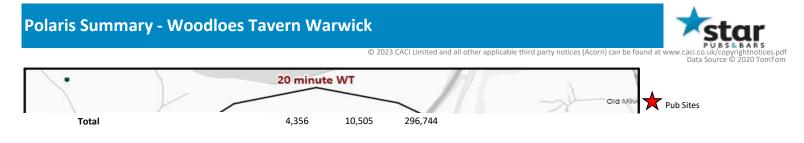


		1 010113 1 103 1					
	*WT= Walktime, **DT= Drive						
	F	Population Count			Index vs GB average		
Polaris Plus Segment	10 min WT*	20 min WT*	20 min DT**	10 min WT*	20 min WT*	20 min DT*	
Young Adult - Showing I Care							
	0	0	25,027	0	0	201	
Medium	0	0	8,004	0	0	198	
High	2	870	24,173	1	246	242	
Young Adult - Showing I'm Cool							
	0	0	100	0	0	3	
Medium	0	164	11,627	0	42	106	
High	0	951	17,088	0	202		
Midlife - Young Kids							
Low	599	979	20,841	124	84	63	
	785	1,840	38,935	121	117	88	
High	339	436	9,929	144	77	62	
Midlife - Carefree							
Low	50	192	8,957	34	54	89	
	472	627	11,661	161	89	58	
High	291	1,150	36,266	61	100	112	
Mature							
Low	288	669	15,485	111	107	88	
Medium	1,196	1,601	25,884	217	120	69	
High	334	763	36,941	82	77	133	
Not Private Households	0	263	5,826	0	174	137	

Polaris Plus Profile by Catchment

Powered by InSite www.caci.co.uk







Transactional Data Summary - Woodloes Tavern Warwick

8.8%

10%

5.4%



Spend by Polaris (__) GB % 0.0% Young Adult - Showing I Care - Low Young Adult - Showing I Care - Medium 0.0% Young Adult - Showing I Care - High 0.5% Young Adult - Showing I'm Cool - Low 0.0% Young Adult - Showing I'm Cool - Medium 0.3% Young Adult - Showing I'm Cool - High 1.1% Midlife - Young Kids - Low 13.0% Midlife - Young Kids - Medium 53.7% Midlife - Young Kids - High 3.5% Midlife - Carefree - Low 0.0% Midlife - Carefree - Medium 0.4% Midlife - Carefree - High 10.2% Mature - Low 3.3%

20%

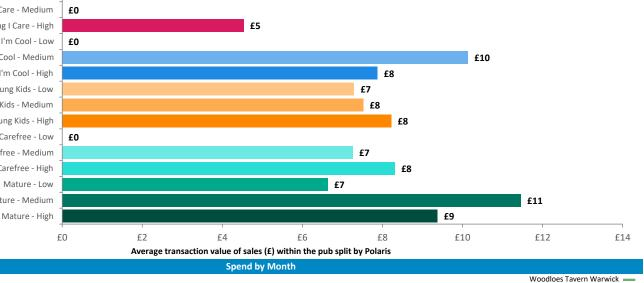
Percentage of total sales split by Polaris segment within the pub Average Transaction Values (£) by Polaris

Young Adult - Showing I Care - Low £0 Young Adult - Showing I Care - Medium Young Adult - Showing I Care - High Young Adult - Showing I'm Cool - Low Young Adult - Showing I'm Cool - Medium Young Adult - Showing I'm Cool - High Midlife - Young Kids - Low Midlife - Young Kids - Medium Midlife - Young Kids - High Midlife - Carefree - Low Midlife - Carefree - Medium Midlife - Carefree - High Mature - Low Mature - Medium

Mature - Medium

Mature - High

0%



30%

40%

50%

Star Pubs

60%



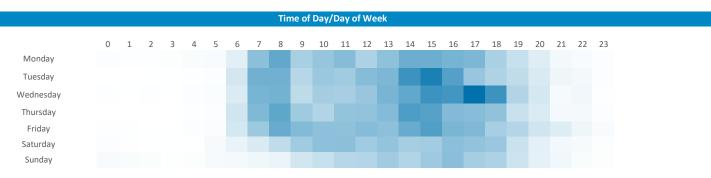
Powered by InSite www.caci.co.uk



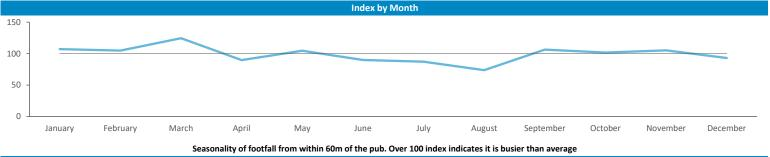
Mobile Data Summary - Woodloes Tavern Warwick

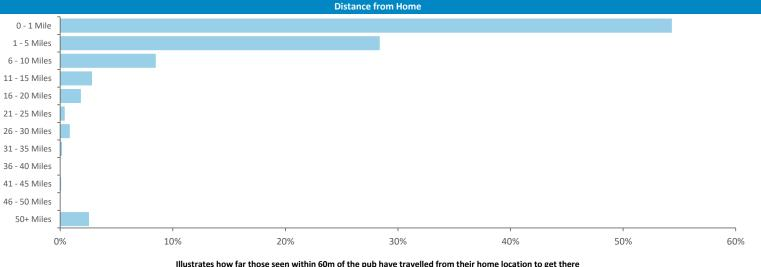


© 2023 CACI Limited and all other applicable third party notices (©2022, Digital Envoy. All Rights Reserved) can be found at www.



Time of day and day of week busyness from within a 60m radius of the pub calculated using GPS data





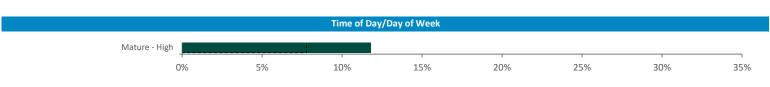
Young Adult - Showing I Care - Low Young Adult - Showing I Care - Medium Young Adult - Showing I Care - High Young Adult - Showing I'm Cool - Low Young Adult - Showing I'm Cool - Medium Young Adult - Showing I'm Cool - High Midlife - Young Kids - Low Midlife - Young Kids - Medium Midlife - Young Kids - High Midlife - Carefree - Low Midlife - Carefree - Low Midlife - Carefree - High Midlife - Carefree - High Mature - Low

Polaris Plus Profile
wo
um
igh
ow
um
igh
wu
mu
igh
ow
um la
igh
ow
um



Mobile Data Summary - Woodloes Tavern Warwick





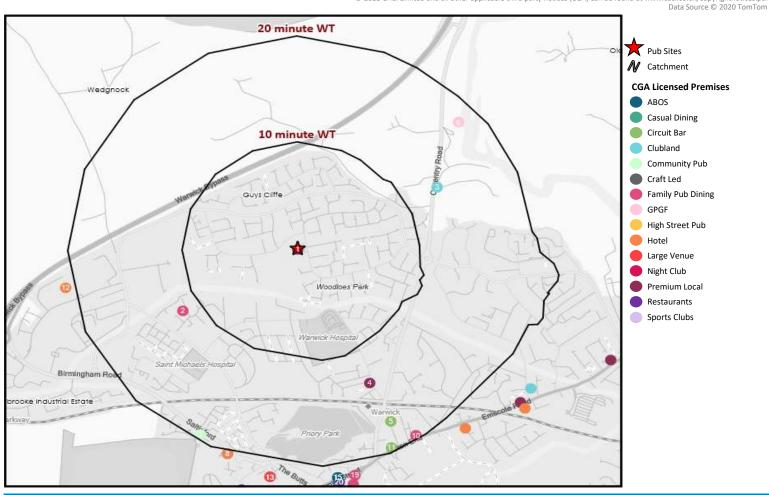
Polaris profile of people passing within 60m of the pub, these represent the potential customers walking past the door





CGA Summary - Woodloes Tavern Warwick

© 2023 CACI Limited and all other applicable third party notices (CGA) can be found at www.caci.co.uk/copyrightnotices.pdf



Nearest 20 Pubs

Ref. Name	Postcode	Operator	Segment	Distance (miles)
Woodloes Tavern	CV34 5RN	Star Pubs & Bars	Premium Local	0.0
2 Cape Of Good Hope Inn	CV34 5DP	Independent Free	Family Pub Dining	0.4
Guys Cliffe Masonic Club	CV34 5YD	Independent Free	Clubland	0.5
Wild Boar	CV34 5BU	Everards	Premium Local	0.5
5 Railway Inn	CV34 4LW	Admiral Taverns Ltd	Circuit Bar	0.7
5 Saxon Mill	CV34 5YN	Mitchells & Butlers	GPGF	0.7
Antelope Inn	CV34 4TU	Admiral Taverns Ltd	Community Pub	0.7
8 Kings Head	CV34 4TD	Admiral Taverns Ltd	Family Pub Dining	0.8
Black Horse Inn	CV34 4TD	Independent Free	Hotel	0.8
LO Black Pug	CV34 4NU	Star Pubs & Bars	Family Pub Dining	0.8
1 Oak	CV34 4NT	Independent Free	Circuit Bar	0.8
2 Premier Inn	CV34 5AH	Whitbread	Hotel	0.8
3 Warwickshire CC Staff Clul	CV34 4SP	Independent Free	Clubland	0.8
3 Old Shire Hall	CV34 4SP	Independent Free	Large Venue	0.8
5 Piccolinos Restaurant	CV34 4JA	Independent Free	Restaurants	0.8
5 Pickled Crab	CV34 4JA	Independent Free	Restaurants	0.8
5 Chopsticks	CV34 4JA	Independent Free	Casual Dining	0.8
5 Warwick Real Ale	CV34 4JA	Independent Free	ABOS	0.8
9 Roebuck	CV34 4HU	Star Pubs & Bars	Family Pub Dining	0.8
0 Warwick Spice	CV34 4HS	Independent Free	Restaurants	0.8