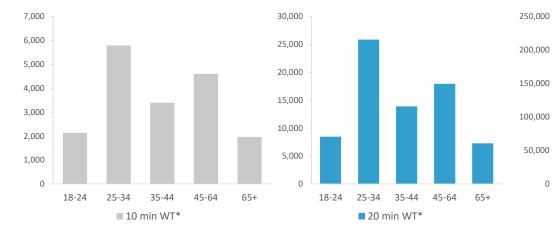


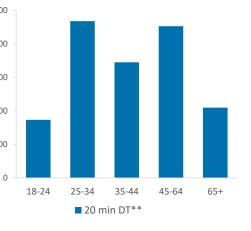
Catchment Summary - Tito's Peruvian Restaurant London



© 2023 CACI Limited and all other applicable third party notices (Acorn, Population Estimates and Projections, Up to Date Demographics) can be found at www.caci.co.uk/c

	Over GB Average					*WT= Walktim	e, **DT= Drivetime	
	Around GB Average	Cat	Catchment Size (Counts)			Index vs GB Average		
	Under GB Average	10 min WT*	20 min WT*	20 min DT**	10 min WT*	20 min WT*	20 min DT**	
	Population	21,402	88,116	1,019,829	404	605	269	
					Population & Adults	18+ index is based o	n all pubs	
	Adults 18+	17,874	73,438	825,165	411			
	Competition Pubs		77	1,361	73	241	376	
Adults 18+ per Competition Pub		1,625	954	606	197	116	73	
% Adults Likely to Drink		83.7%	83.9%	84.2%	102	102	102	
	Low	61.8%	65.3%	60.4%	241	254	235	
Affluence	Medium	33.1%	31.1%	25.7%	84	79	65	
	High	4.6%	3.1%	12.7%	14	9	38	
*Affluence does not include Not Private	Households							
	18-24	2,133	8,466	86,721	123	118	105	
	25-34	5,787	25,869	234,062	203	221	173	
Age Profile	35-44	3,392	13,891	172,749	123	122	132	
	45-64	4,597	17,945	226,679	84	80	87	
	65+	1,965	7,267	104,954	48	43	54	



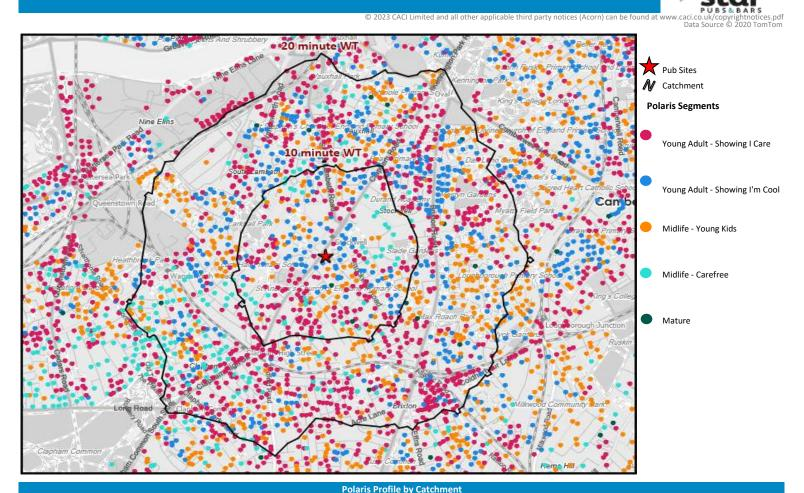


		Cat	Catchment Size (Counts)			Index vs GB Average		
		10 min WT*	20 min WT*	20 min DT**	10 min WT*	20 min WT*	20 min DT**	
Gender	Male	11,087 (52%)	45,339 (51%)	512,808 (50%)	105	104	102	
Gender	Female	10,315 (48%)	42,777 (49%)	507,021 (50%)	95	96	98	
	Employed: Full-time	9,109 (52%)	38,777 (54%)	406,635 (51%)	126			
	Employed: Part-time	1,506 (9%)	6,043 (8%)	65,615 (8%)	67	65	63	
Economic Status	Self employed	1,937 (11%)	7,801 (11%)	99,602 (12%)	117	114	131	
(16-74)	Unemployed	580 (3%)	2,165 (3%)	20,561 (3%)	141	127	109	
	Retired	845 (5%)	3,230 (4%)	44,013 (6%)	35	33	40	
	Other	3,409 (20%)	13,900 (19%)	161,077 (20%)	99	98	102	
	Total Worker Count	2,269	18,523	468,204				

See the Glossary page for further information on the above variables



Polaris Summary - Tito's Peruvian Restaurant London



				*WT= Walktime	e, **DT= Drivetime	
Population Count			Index vs GB average			
L0 min WT*	20 min WT*	20 min DT**	10 min WT*	20 min WT*	20 min DT**	
7,337	34,495	312,044	460	526	424	
5,091	16,307	120,507	310		159	
3,208	14,967	255,271	57	65	98	
2,010	6,838	123,119	53	44	71	
144	527	4,851	3	3	2	
84	304	9,373	33	29	79	
17,874	73,438	825,165				
L	7,337 5,091 3,208 2,010 144 84	7,337 34,495 5,091 16,307 3,208 14,967 2,010 6,838 144 527 84 304	Z0 min WT* Z0 min WT* Z0 min DT** 7,337 34,495 312,044 5,091 16,307 120,507 3,208 14,967 255,271 2,010 6,838 123,119 144 527 4,851 84 304 9,373	D min WT*20 min WT*20 min DT**10 min WT*7,33734,495312,0444605,09116,307120,5073103,20814,967255,271572,0106,838123,119531445274,8513843049,37333	D min WT*20 min WT*20 min DT**10 min WT*20 min WT*7,33734,495312,0444605265,09116,307120,5073102413,20814,967255,27157652,0106,838123,11953441445274,85133843049,3733329	





Polaris Summary - Tito's Peruvian Restaurant London



© 2023 CACI Limited and all other applicable third party notices (Acorn) can be found at www.caci.co

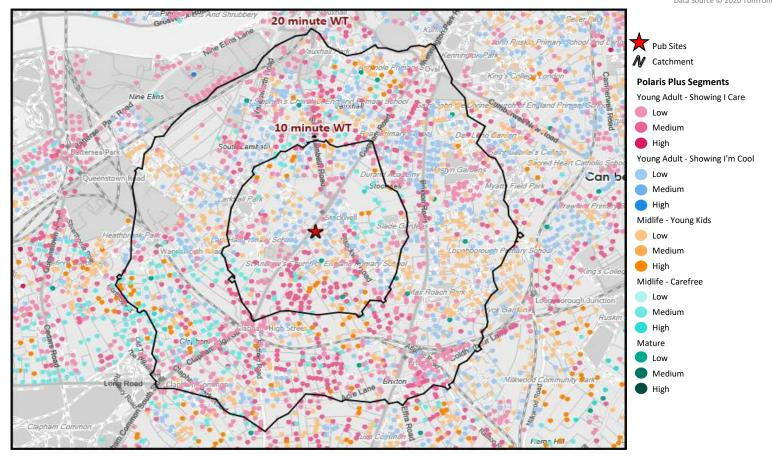




Polaris Summary - Tito's Peruvian Restaurant London



© 2023 CACI Limited and all other applicable third party notices (Acorn) can be found at www.caci.co

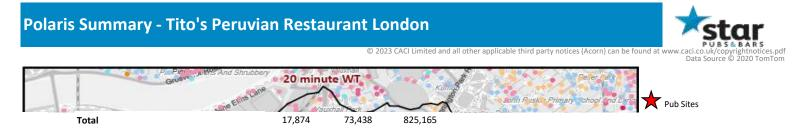


		*WT= Walktime, **DT= Drivetim						
	P	Population Count			Index vs GB average			
Polaris Plus Segment	10 min WT*	20 min WT*	20 min DT**	10 min WT*	20 min WT*	20 min DT**		
Young Adult - Showing I Care								
Low	3,366	18,316	210,345	449	595	608		
Medium	3,971	16,179	98,958	1,630	1,616			
High	0	0	2,741	0	0	10		
Young Adult - Showing I'm Cool								
	5,091	16,307	118,588	2,771	2,160			
Medium	0	0	1	0	0	0		
High	0	0	1,918	0	0	5		
Vidlife - Young Kids								
Low	2,442	12,779	164,653	123	157			
Medium	0	0	22,762	0	0	18		
High	766	2,188	67,856	80	55	153		
Vidlife - Carefree								
Low	0	39	1,682	0	2	6		
Medium	1,947	6,690	90,201	162	136	163		
High	63	109	31,236	3	1	35		
Mature								
Low	144	527	3,531	14	12	7		
Medium	0	0	533	0	0	1		
High	0	0	787	0	0	1		
Not Private Households	84	304	9,373	33	29	79		

Polaris Plus Profile by Catchment

Powered by InSite www.caci.co.uk





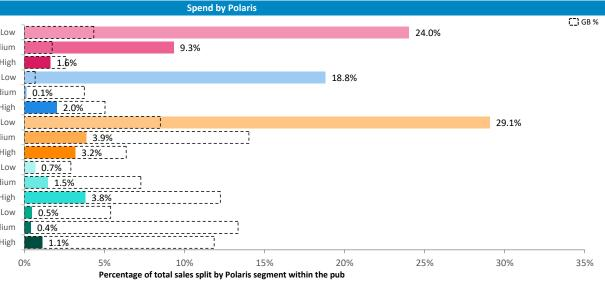


Transactional Data Summary - Tito's Peruvian Restaurant London

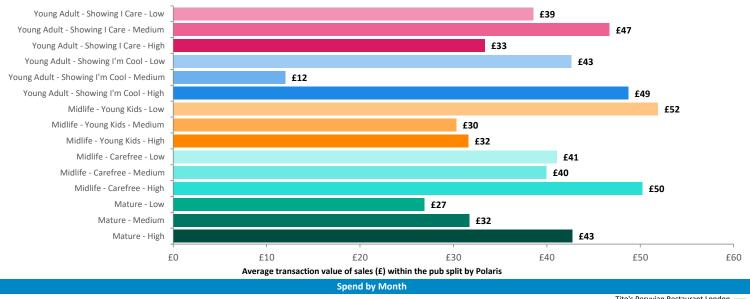


© 2023 CACI Limited and all other applicable third party notices (Reward Insight) can be found at www.caci.c

Young Adult - Showing I Care - Low Young Adult - Showing I Care - Medium Young Adult - Showing I Care - High Young Adult - Showing I'm Cool - Low Young Adult - Showing I'm Cool - Medium Young Adult - Showing I'm Cool - High Midlife - Young Kids - Low Midlife - Young Kids - Low Midlife - Young Kids - High Midlife - Carefree - Low Midlife - Carefree - Low Midlife - Carefree - High Mature - Low Mature - Low







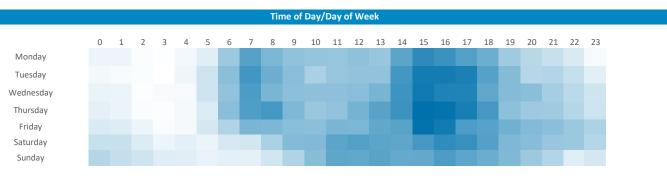
Tito's Peruvian Restaurant London 🗕 Star Pubs 20% 15% 10% 5% 0% Sep-22 Jan-22 Feb-22 Mar-22 Apr-22 May-22 Jun-22 Jul-22 Aug-22 Oct-22 Nov-22 Dec-22



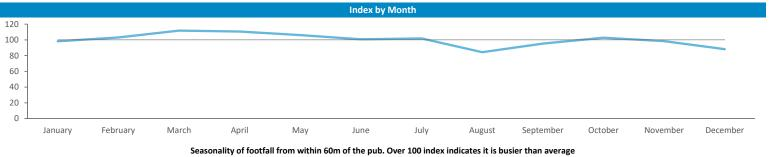
Mobile Data Summary - Tito's Peruvian Restaurant London

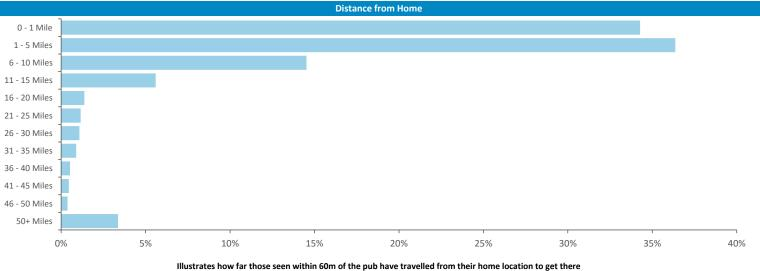


© 2023 CACI Limited and all other applicable third party notices (©2022, Digital Envoy. All Rights Reserved) can be found at www



Time of day and day of week busyness from within a 60m radius of the pub calculated using GPS data





Young Adult - Showing I Care - Low Young Adult - Showing I Care - Medium Young Adult - Showing I Care - High Young Adult - Showing I'm Cool - Low Young Adult - Showing I'm Cool - Medium Young Adult - Showing I'm Cool - High Midlife - Young Kids - Low Midlife - Young Kids - Medium Midlife - Young Kids - High Midlife - Carefree - Low Midlife - Carefree - High Mature - Low Mature - Low

· · ·	
Polaris Plus Profile	
]	C] GB %
_ <mark></mark> _	



Mobile Data Summary - Tito's Peruvian Restaurant London



© 2023 CACI Limited and all other applicable third party notices (©2022, Digital Envoy. All Rights Reserved) can be found at www.caci.co.uk/copy

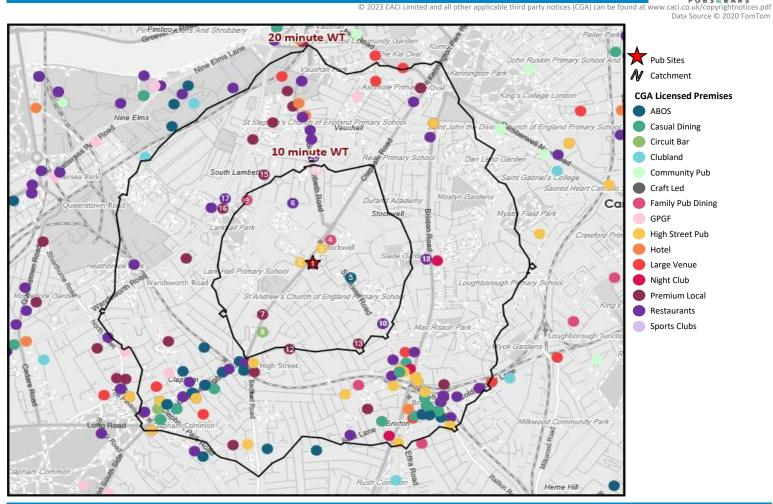


Polaris profile of people passing within 60m of the pub, these represent the potential customers walking past the door





CGA Summary - Tito's Peruvian Restaurant London



Nearest 20 Pubs

Ref. Nar	me	Postcode	Operator	Segment	Distance (miles)
1 Tito	os	SW 9 9BQ	Star Pubs & Bars	Premium Local	0.0
2 Can	ntinho Do Goias	SW 9 9AE	Independent Free	High Street Pub	0.1
3 Swa	an	SW 9 9BE	Unknown	High Street Pub	0.1
4 Luc	cy First	SW 9 0QH	Independent Free	Family Pub Dining	0.1
5 Ilha	a Dourada	SW 9 9QA	Independent Free	ABOS	0.2
6 Ave	enida Brasil	SW 8 2DQ	Independent Free	Restaurants	0.3
7 Pho	oenix	SW 9 9AR	*Other Small Retail Groups	Premium Local	0.3
8 Cla	pham North	SW 9 9BT	Livelyhood	Circuit Bar	0.4
9 Pric	ory Arms	SW 8 2PB	Independent Free	Family Pub Dining	0.4
10 Que	eens Head	SW 9 9TN	Wellington	Premium Local	0.4
10 O C	Cantinho de Portugal	SW 9 9TN	Independent Free	Restaurants	0.4
12 Lan	ndor Hotel	SW 9 9PH	Stonegate Pub Company	Premium Local	0.4
13 Ma	arquis Of Lorne	SW 9 9SA	Conway Taverns	Premium Local	0.4
14 Can	nton Arms	SW 8 1XP	Stonegate Pub Company	GPGF	0.4
15 Cav	vendish Arms	SW 8 2HJ	Stonegate Pub Company	Premium Local	0.4
16 Sur	rprise	SW 8 2PP	Punch Pub Company	Premium Local	0.4
17 A T	oca Restaurant	SW 8 2JH	Independent Free	Restaurants	0.4
18 Cro	own & Anchor	SW 9 6AQ	Conway Taverns	Family Pub Dining	0.4
18 Dał	hlak Eritrean	SW 9 6AQ	Independent Free	Restaurants	0.4
20 Sto	ockwell Continental	SW 8 1XW	Independent Free	Restaurants	0.5