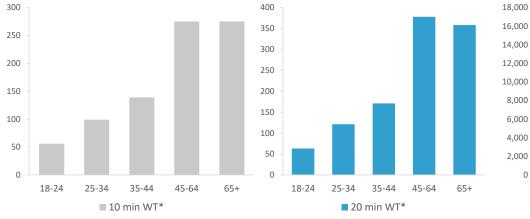


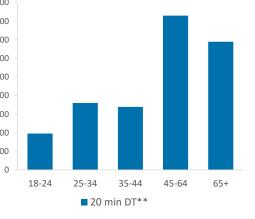
Catchment Summary - Royal Oak Retford



© 2023 CACI Limited and all other applicable third party notices (Acorn, Population Estimates and Projections, Up to Date Demographics) can be found at www.caci.co.uk/copyrigh

| | Over GB Average | | | | | *WT= Walktim | e, **DT= Drivetin | |
|--------------------------------|--------------------------------|------------|-------------------------|----------------|---------------------|----------------------|-------------------|--|
| | Around GB Average | Cat | Catchment Size (Counts) | | | Index vs GB Average | | |
| | Under GB Average | 10 min WT* | 20 min WT* | 20 min DT** | 10 min WT* | 20 min WT* | 20 min DT* | |
| | Population | 1,077 | 1,372 | 60,726 | 20 | 9 | 16 | |
| | | | | | Population & Adults | 18+ index is based o | n all pubs | |
| | Adults 18+ | 844 | 1,091 | 48,251 | 19 | 6 | 16 | |
| | Competition Pubs | 1 | 2 | 70 | 7 | 6 | 19 | |
| | Adults 18+ per Competition Pub | 844 | 546 | 689 | 102 | 66 | 83 | |
| % Adults Likely to Drink | | 81.0% | 81.9% | 82.4% | 98 | 99 | 100 | |
| | | | | | | | | |
| | Low | 4.6% | 3.6% | 21.0% | 18 | 14 | 82 | |
| Affluence | Medium | 53.9% | 50.4% | 51.1% | 137 | 128 | 130 | |
| | High | 41.5% | 45.7% | 23.7% | 124 | 136 | 71 | |
| ence does not include Not Priv | ate Households | | | | | | | |
| | 18-24 | 56 | 63 | 3,910 | 64 | 57 | 79 | |
| | | | | | | | 00 | |
| | 25-34 | 99 | 121 | 7,194 | 69 | 66 | 89 | |
| Age Profile | 25-34 35-44 | 99 139 | 121 171 | 7,194 6,772 | 69 100 | 66 97 | 89 87 | |
| Age Profile | | | | | | | | |





| | | Catchment Size (Counts) | | | Index vs GB Average | | | |
|-----------------|---------------------|-------------------------|------------|--------------|---------------------|------------|-------------|--|
| | | 10 min WT* | 20 min WT* | 20 min DT** | 10 min WT* | 20 min WT* | 20 min DT** | |
| | | | | | | | | |
| Gender | Male | 487 (45%) | 631 (46%) | 30,206 (50%) | 91 | 93 | 101 | |
| Genuer | Female | 590 (55%) | 741 (54%) | 30,520 (50%) | 108 | 107 | 99 | |
| | | | | | | | | |
| | Employed: Full-time | 307 (43%) | 396 (43%) | 17,038 (40%) | 103 | 103 | 95 | |
| | Employed: Part-time | 95 (13%) | 136 (15%) | 6,215 (14%) | 102 | 113 | 111 | |
| Economic Status | Self employed | 77 (11%) | 108 (12%) | 3,571 (8%) | 112 | 122 | 87 | |
| (16-74) | Unemployed | 6 (1%) | 7 (1%) | 1,110 (3%) | 35 | 32 | 109 | |
| | Retired | 140 (20%) | 168 (18%) | 7,361 (17%) | 142 | 131 | 124 | |
| | Other | 92 (13%) | 114 (12%) | 7,666 (18%) | 65 | 62 | 90 | |
| | | _ | | | | | | |
| | Total Worker Count | 74 | 192 | 28,377 | | | | |

See the Glossary page for further information on the above variables

Powered by InSite www.caci.co.uk



Polaris Summary - Royal Oak Retford

© 2023 CACI Limited and all other applicable third party notices (Acorn) can be found at www.caci.co.uk/copyrightnotices.pdf Data Source © 2020 TomTom

20 minute WT 10 minute WT 10

| Polaris Profile by Catchment | | | | | | | |
|--------------------------------|------------|---------------|-------------|---------------------|---------------|--------------------|--|
| | | | | | *WT= Walktime | e, **DT= Drivetime | |
| | P | opulation Cou | nt | Index vs GB average | | | |
| Polaris Segment | 10 min WT* | 20 min WT* | 20 min DT** | 10 min WT* | 20 min WT* | 20 min DT** | |
| | | | | | | | |
| Young Adult - Showing I Care | 0 | 0 | 204 | 0 | 0 | 5 | |
| Young Adult - Showing I'm Cool | 0 | 0 | 3,884 | 0 | 0 | 87 | |
| Midlife - Young Kids | 77 | 82 | 12,695 | 29 | 24 | 84 | |
| Midlife - Carefree | 270 | 342 | 11,988 | 152 | 149 | 118 | |
| Mature | 497 | 664 | 17,464 | 210 | 218 | 129 | |
| Not Private Households | 0 | 3 | 2,016 | 0 | 19 | 291 | |
| Total | 844 | 1,091 | 48,251 | | | | |



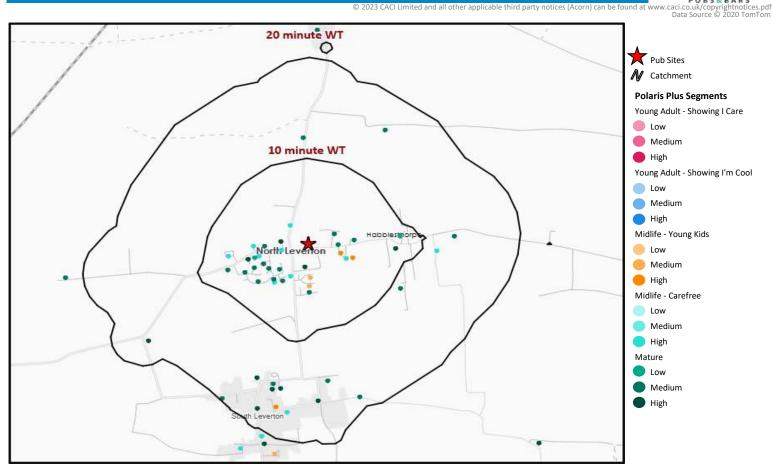






Polaris Summary - Royal Oak Retford

star

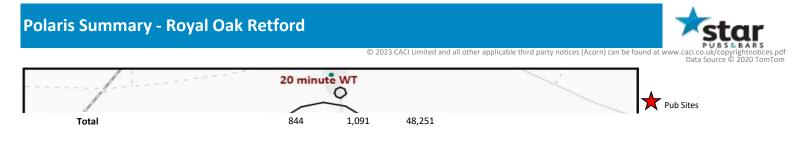


| | Polaris Plus Profile by Catchment | | | | | | |
|--------------------------------|-----------------------------------|---------------|-------------|------------|---------------|-------------------|--|
| | | | | | *WT= Walktime | e, **DT= Drivetim | |
| | P | opulation Cou | nt | Inc | age | | |
| Polaris Plus Segment | 10 min WT* | 20 min WT* | 20 min DT** | 10 min WT* | 20 min WT* | 20 min DT** | |
| Young Adult - Showing I Care | | | | | | | |
| Low | 0 | 0 | 58 | 0 | 0 | 3 | |
| Medium | 0 | 0 | 0 | 0 | 0 | 0 | |
| High | 0 | 0 | 146 | 0 | 0 | 9 | |
| Young Adult - Showing I'm Cool | | | | | | | |
| Low | 0 | 0 | 0 | 0 | 0 | 0 | |
| Medium | 0 | 0 | 2,867 | 0 | 0 | 161 | |
| High | 0 | 0 | 1,017 | 0 | 0 | 47 | |
| Midlife - Young Kids | | | | | | | |
| Low | 0 | 0 | 4,615 | 0 | 0 | 86 | |
| | 61 | 61 | 5,782 | 48 | 37 | 80 | |
| High | 16 | 21 | 2,298 | 35 | 36 | 88 | |
| Midlife - Carefree | | | | | | | |
| Low | 0 | 0 | 2,506 | 0 | 0 | 153 | |
| | 0 | 0 | 5,414 | 0 | 0 | 167 | |
| High | 270 | 342 | 4,068 | 293 | 287 | 77 | |
| Mature | | | | | | | |
| Low | 39 | 39 | 2,960 | 78 | 60 | 103 | |
| Medium | 394 | 489 | 10,587 | 369 | 354 | 173 | |
| High | 64 | 136 | 3,917 | 81 | 133 | 87 | |
| Not Private Households | 0 | 3 | 2,016 | 0 | 19 | 291 | |

Polaris Plus Profile by Catchment

Powered by InSite www.caci.co.uk

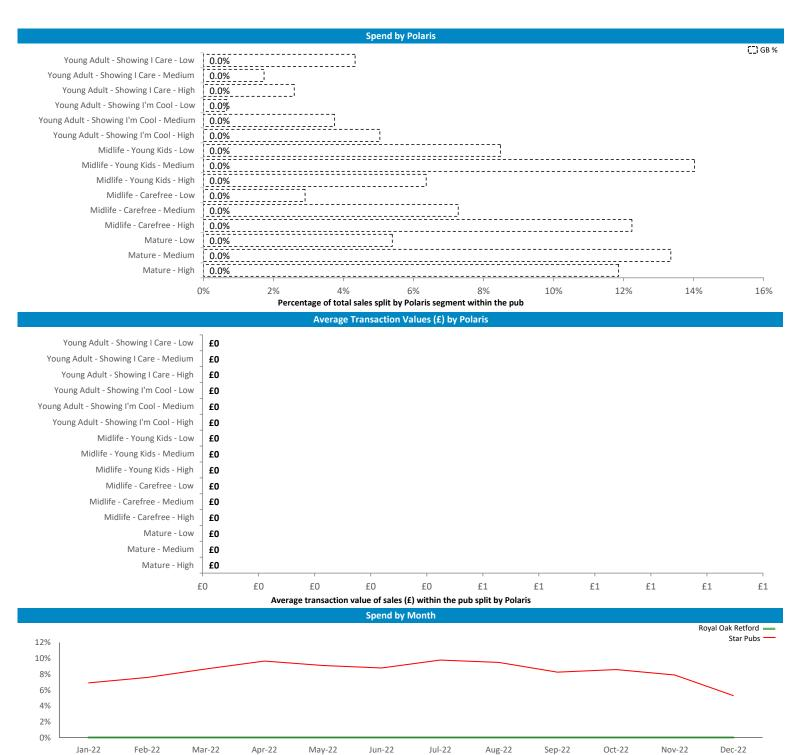






Transactional Data Summary - Royal Oak Retford

© 2023 CACI Limited and all other applicable third party notices (Reward Insight) can be found at www.caci.co.uk/copyi

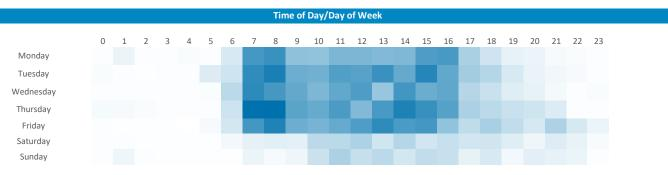




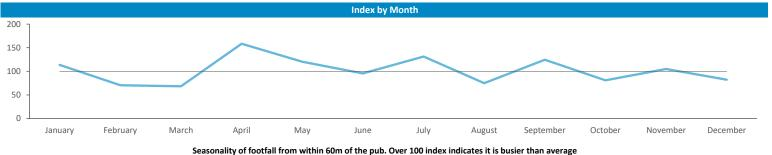
Mobile Data Summary - Royal Oak Retford

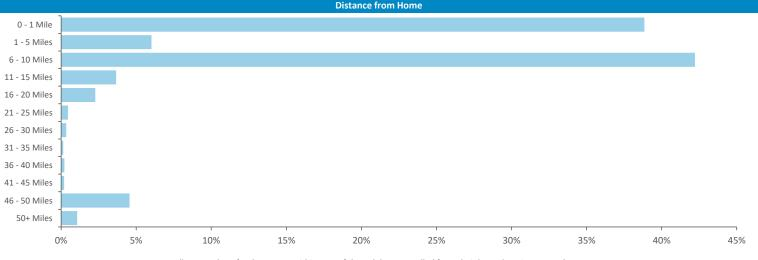


© 2023 CACI Limited and all other applicable third party notices (©2022, Digital Envoy. All Rights Reserved) can be found at www.ca



Time of day and day of week busyness from within a 60m radius of the pub calculated using GPS data





Illustrates how far those seen within 60m of the pub have travelled from their home location to get there

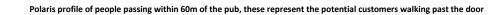
Polaris Plus Profile -----------' C) GB % Young Adult - Showing I Care - Low Young Adult - Showing I Care - Medium Young Adult - Showing I Care - High Young Adult - Showing I'm Cool - Low _ _ _ i -----Young Adult - Showing I'm Cool - Medium Young Adult - Showing I'm Cool - High Midlife - Young Kids - Low _____' Midlife - Young Kids - Medium Midlife - Young Kids - High Midlife - Carefree - Low Midlife - Carefree - Medium Midlife - Carefree - High Mature - Low Mature - Medium ----;



0%

5%

Mobile Data Summary - Royal Oak Retford Image: Comparison of the second of the sec



15%

20%

25%

30%

35%

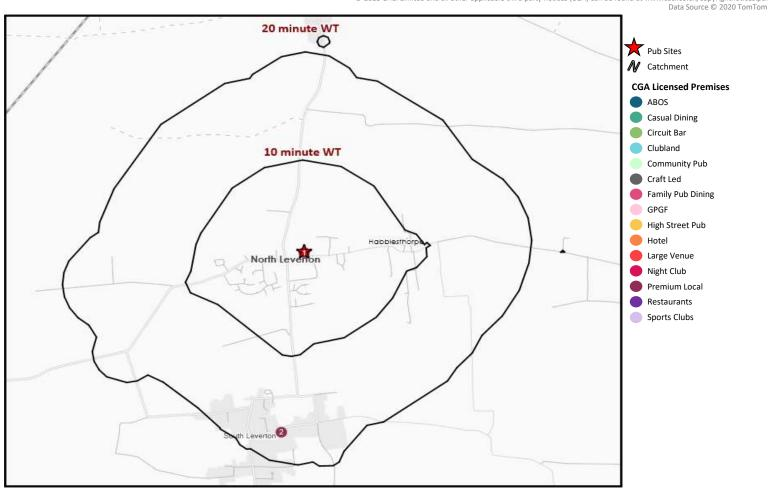
10%





CGA Summary - Royal Oak Retford

© 2023 CACI Limited and all other applicable third party notices (CGA) can be found at www.caci.co.uk/copyrightnotices.pdf



Nearest 20 Pubs

| Ref. | Name | Postcode | Operator | Segment | Distance (miles) |
|------|--------------|----------|------------------|---------------|------------------|
| 1 | Royal Oak | DN22 0AD | Star Pubs & Bars | Premium Local | 0.0 |
| 2 | Plough Inn | DN22 OBT | Independent Free | Premium Local | 0.7 |
| 3 | Reindeer Inn | DN22 9HQ | Independent Free | Premium Local | 1.1 |

