

Catchment Summary - Butchers Arms Uttoxeter



© 2023 CACI Limited and all other applicable third party notices (Acorn, Population Estimates and Projections, Up to Date Demographics) can be found at www.caci.co.uk/copyrightnotices.pdf

		© 2023 CACI Limited an		e tiliru party lic	nices (Acc	orn, Population	ESUIIIa	tes and Projections	, op to Date D	emograpn	ics) can be round at		e, **DT= Drivetime
Around GB Average					Catchment Size (Counts)				Index vs GB Average				
		Under GB Ave	rage			10 min WT	*	20 min WT*	20 min	DT**	10 min WT*	20 min WT*	20 min DT**
		Population				648		1,066	76,79	97	12	7	20
											Population & Adults	18+ index is based o	n all pubs
		Adults 18+				514		873	62,6	70	12	5	21
		Competition	Pubs			1		1	96		7	3	27
		<u> </u>	er Competition F	Pub		514		873	653	3	62	106	79
		% Adults Like	ely to Drink			85.9%		86.1%	84.0	%	104	104	102
		Low				0.0%		0.0%	9.99	6	0	0	39
Aff	luence	Medium				47.3%		46.2%	42.3	%	120	117	107
		High				47.3%		48.7%	43.2	%	141	145	129
*Affluence does	not include Not Priv												
		18-24				30		52	5,15		57	60	83
	D (1)	25-34				53		91	8,55		62	64	84
Age Profile		35-44				62		94	8,57		74	69	87
		45-64 65+				244 125		365 271	22,11 18,21		147	134 133	113 125
200 - 150 - 100 - 50 - 0 - 18-24		35-44 45-64 min WT*	300 250 200 150 100 50 0	18-24	25-34 ■ 20	35-44) min WT*	45-64	1 65+	20,000 - 15,000 - 10,000 - 5,000 -	18-24	25-34 3: ■ 20 min	5-44 45-64 DT**	4 65+
					Catchment Size (Counts)				Index vs GB Average				
						10 min WT	*	20 min WT*	20 min	DT**	10 min WT*	20 min WT*	20 min DT**
	ondor —	Male				334 (52%)		538 (50%)	38,848 (51%)	104	102	102
Ge	ender	Female				314 (48%)		528 (50%)	37,949 (49%)	96	98	98
		Employed: Ful	l-time			195 (40%)		311 (40%)	23,692 (43%)	97	97	102
		Employed: Par	rt-time			77 (16%)		115 (15%)	7,748 (-	123	115	107
	mic Status	Self employed				88 (18%)		142 (18%)	5,821 (10%)	191	192	110
(1	.6-74)	Unemployed				1 (0%)		3 (0%)	667 (1		9	16	51
		Retired				72 (15%)		129 (17%)	9,046 (16%)	108	121	118

See the Glossary page for further information on the above variables

Other

Total Worker Count

50 (10%)

307

73 (9%)

1,628

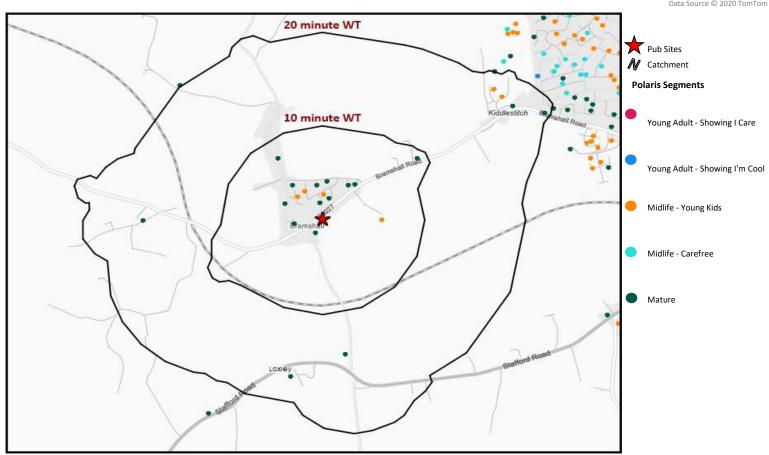
8,664 (16%)

49,834





© 2023 CACI Limited and all other applicable third party notices (Acorn) can be found at www.ca



Polaris Profile by Catchment

*WT= Walktime, **DT= Drivetime

						,	
	P	opulation Cou	nt	Index vs GB average			
Polaris Segment	10 min WT*	20 min WT*	20 min DT**	10 min WT*	20 min WT*	20 min DT**	
Young Adult - Showing I Care	0	0	546	0	0	10	
Young Adult - Showing I'm Cool	0	0	1,334	0	0	23	
Midlife - Young Kids	130	130	11,032	80	47	56	
Midlife - Carefree	20	60	13,455	18	33	102	
Mature	336	638	33,414	234	261	191	
Not Private Households	28	45	2,889	379	358	321	
Total	514	873	62,670				



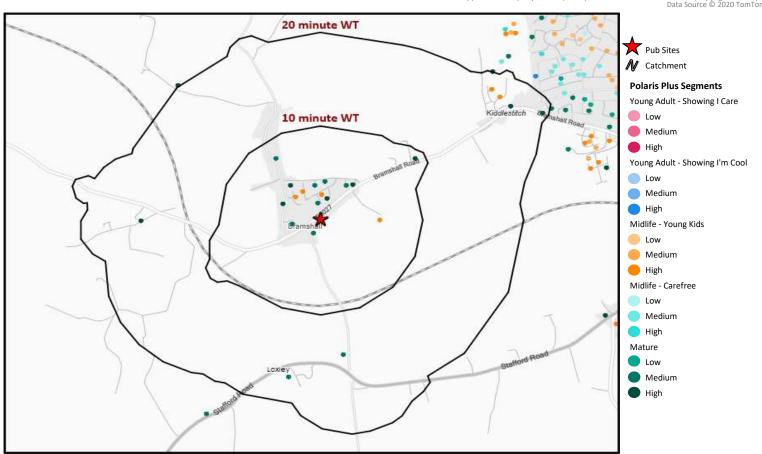


© 2023 CACI Limited and all other applicable third party notices (Acorn) can be found at www





© 2023 CACI Limited and all other applicable third party notices (Acorn) can be found at www.caci.co



Polaris Plus Profile by Catchment

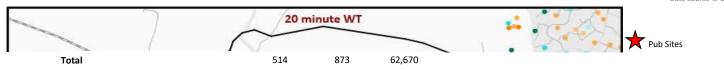
*WT= Walktime, **DT= Drivetime

		WI- Walkullie, DI- Blivetii						
	F	Population Count			Index vs GB average			
Polaris Plus Segment	10 min WT*	20 min WT*	20 min DT**	10 min WT*	20 min WT*	20 min DT**		
Young Adult - Showing I Care								
Low	0	0	498	0	0	19		
Medium	0	0	0	0	0	0		
High	0	0	48	0	0	2		
Young Adult - Showing I'm Cool								
Low	0	0	0	0	0	0		
Medium	0	0	568	0	0	25		
High	0	0	766	0	0	27		
Midlife - Young Kids								
Low	0	0	1,166	0	0	17		
	0	0	5,174	0	0	55		
High	130	130	4,692	469	276	139		
Midlife - Carefree								
Low	0	0	1,457	0	0	68		
	0	0	3,733	0	0	89		
High	20	60	8,265	36	63	121		
Mature								
Low	0	0	3,076	0	0	83		
Medium	243	403	17,039			215		
High	93	235	13,299	193	287	226		
Not Private Households	28	45	2.889	379	358	321		





© 2023 CACI Limited and all other applicable third party notices (Acorn) can be found at ww

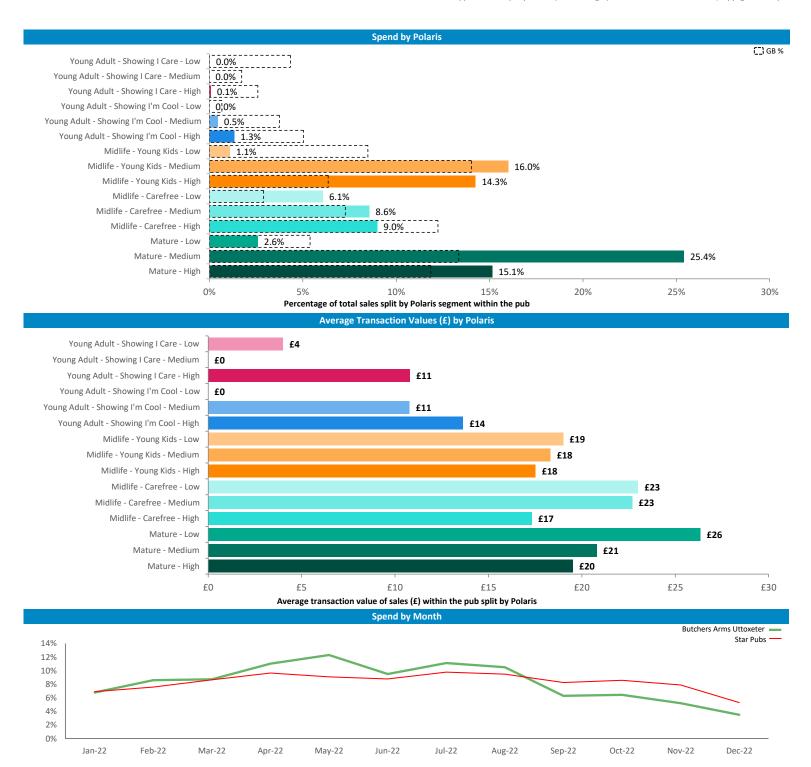




Transactional Data Summary - Butchers Arms Uttoxeter



© 2023 CACI Limited and all other applicable third party notices (Reward Insight) can be found at www.caci.co.uk/copyrightnotices.pdi

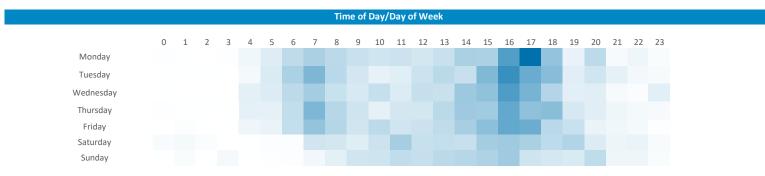




Mobile Data Summary - Butchers Arms Uttoxeter



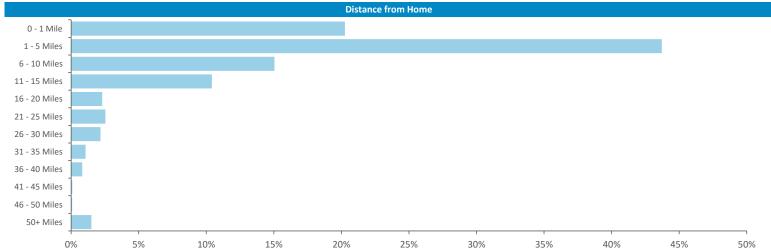
© 2023 CACI Limited and all other applicable third party notices (©2022, Digital Envoy. All Rights Reserved) can be found at www.caci.co.uk/copyrightnotices.pdi



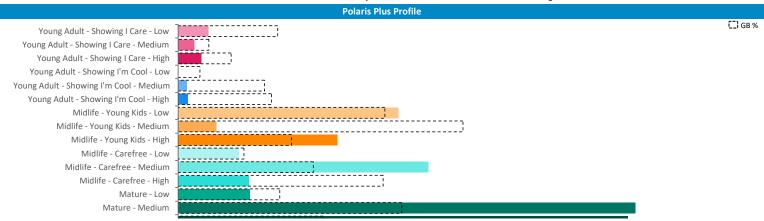
Time of day and day of week busyness from within a 60m radius of the pub calculated using GPS data



Seasonality of footfall from within 60m of the pub. Over 100 index indicates it is busier than average



Illustrates how far those seen within 60m of the pub have travelled from their home location to get there

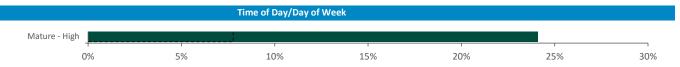




Mobile Data Summary - Butchers Arms Uttoxeter



© 2023 CACI Limited and all other applicable third party notices (©2022, Digital Envoy. All Rights Reserved) can be found at www.caci.co.uk/copyrightnotices.pd

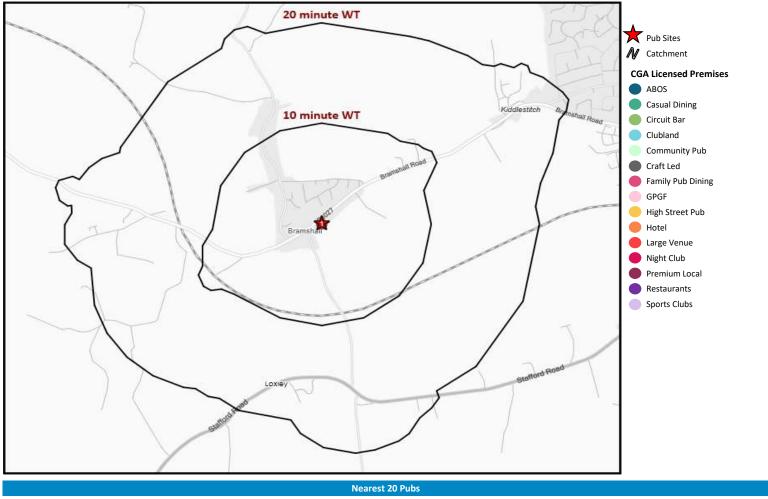


Polaris profile of people passing within 60m of the pub, these represent the potential customers walking past the door

CGA Summary - Butchers Arms Uttoxeter



© 2023 CACI Limited and all other applicable third party notices (CGA) can be found at www.caci.co.uk/copyrightno



	Nearest 20 Pubs								
Ref	. Name	Postcode	Operator	Segment	Distance (miles)				
1	Old Bramshall Inn	ST14 5BG	Star Pubs & Bars	Premium Local	0.0				