

Catchment Summary - Three Merry Lads Sheffield



© 2023 CACI Limited and all other applicable third party notices (Acorn, Population Estimates and Projections, Up to Date Demographics) can be found at www.caci.co.uk/copyrightnotices.pdf

	Over GB Average		_						*WT= Walktin	ne, **DT= Drivet
	Around GB Average			Catchment Size (Counts)		Index vs GB Average				
	Under GB Average			10 min W	T*	20 min WT*	20 min DT**	10 min WT*	20 min WT*	20 min DT
	Population			0		1,499	308,242	0	10	81
						,	,		ts 18+ index is based (
	Adults 18+			0		1,199	254,938	0	7	85
	Competition Pubs			0		0	338	0	0	93
	Adults 18+ per Competi			0		0	754	0	0	91
	% Adults Likely to Drink			0.0%		87.1%	82.4%	0	106	100
Low				0.0%		6.9%	38.5%	0	27	150
Affluence	Medium			0.0%		4.0%	25.2%	0	10	64
Affluence does not include Not Priva	High			0.0%		89.1%	34.3%	0	266	102
and the does not include Not Priva	18-24			0		70	57,704	0	58	231
	25-34			0		82	53,142	0	41	130
Age Profile	35-44			0		215	34,936	0	111	88
	45-64			0		409	62,736	0	107	80
	65+			0		423	46,420	0	148	79
18-24 25-34	35-44 45-64 65+	350 - 300 - 250 - 200 - 150 - 100 - 50 - 18-24	25-34	35-44	45-6	4 65+	50,000 - 40,000 - 30,000 - 20,000 - 10,000 - 0		35-44 45-6	4 65+
■ 10	min WT*		■ 2	!0 min WT*		hment Size (Cou	ınts)	■ 20 min	DT**	rage
				10 min W	T*	20 min WT*	20 min DT**	10 min WT*	20 min WT*	20 min DT
Gender	Male			0 (0%)		749 (50%)	156,922 (51%)	0	101	103
Gender	Female			0 (0%)		750 (50%)	151,320 (49%)	0	99	97
	Employed: Full-time			0 (0%)		434 (44%)	82,571 (35%)	0	107	84
	Employed: Part-time			0 (0%)		129 (13%)	26,527 (11%)	0	107	86
	Employed. Fait time			0 (070)		123 (1370)	20,327 (1170)		102	00

See the Glossary page for further information on the above variables

Self employed

Unemployed

Total Worker Count

Retired

Other

Economic Status

(16-74)

0 (0%)

0 (0%)

0 (0%)

0 (0%)

103 (11%)

5 (1%)

179 (18%)

128 (13%)

171

18,328 (8%)

5,004 (2%)

25,966 (11%)

79,305 (33%)

129,856

81

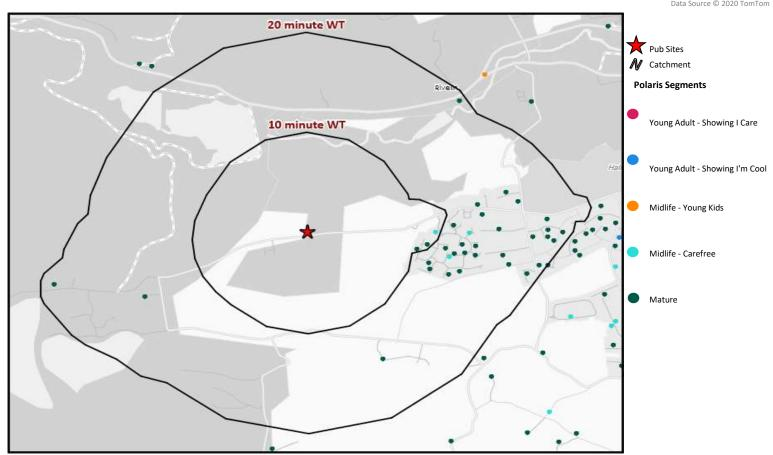
89

110





© 2023 CACI Limited and all other applicable third party notices (Acorn) can be found at www.caci.co.



Polaris Profile by Catchment

*WT= Walktime, **DT= Drivetime

						,	
	Population Count			Index vs GB average			
Polaris Segment	10 min WT*	20 min WT*	20 min DT**	10 min WT*	20 min WT*	20 min DT**	
Young Adult - Showing I Care	0	0	89,957	0	0		
Young Adult - Showing I'm Cool	0	0	13,145	0	0	56	
Midlife - Young Kids	0	0	45,544	0	0	57	
Midlife - Carefree	0	57	41,263	0	23	77	
Mature	0	1,142	59,767	0	340	84	
Not Private Households	0	0	5,262	0	0	144	
Total	0	1,199	254,938				





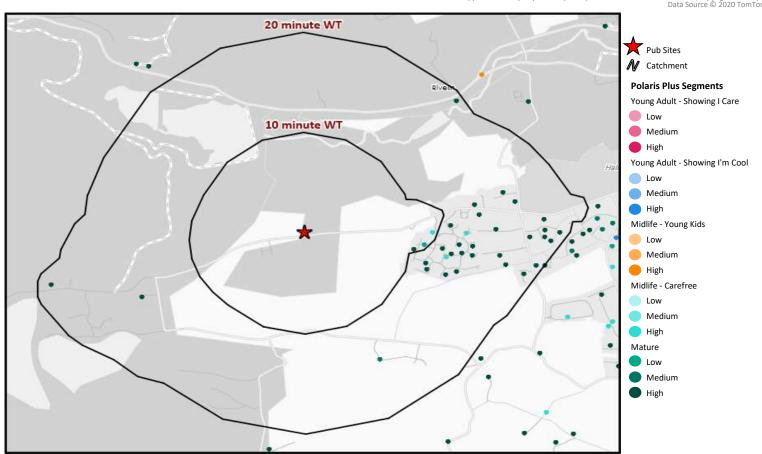
© 2023 CACI Limited and all other applicable third party notices (Acorn) can be found at www

20 minute WT

Pub Sites



© 2023 CACI Limited and all other applicable third party notices (Acorn) can be found at www.caci.co



Polaris Plus Profile by Catchment

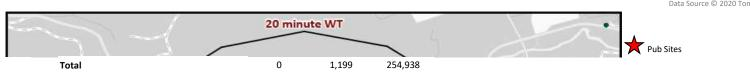
*WT= Walktime, **DT= Drivetime

				WI = Walktime, "DI = Drivetime				
	F	Population Count			Index vs GB average			
Polaris Plus Segment	10 min WT*	20 min WT*	20 min DT**	10 min WT*	20 min WT*	20 min DT**		
Young Adult - Showing I Care								
Low	0	0	48,525	0	0	454		
Medium	0	0	14,714	0	0	423		
High	0	0	26,718	0	0	311		
oung Adult - Showing I'm Cool								
Low	0	0	481	0	0	18		
Medium	0	0	2,691	0	0	29		
High	0	0	9,973	0	0	87		
Aidlife - Young Kids								
Low	0	0	27,247	0	0	96		
	0	0	14,536	0	0	38		
High	0	0	3,761	0	0	27		
Aidlife - Carefree								
Low	0	0	10,146	0	0	117		
	0	0	7,625	0	0	45		
High	0	57	23,492	0	44	84		
/lature								
Low	0	83	11,723	0	117	77		
Medium	0	48	24,667	0	32	76		
High	0	1,011	23,377	0	899	98		
lot Private Households	0	0	5,262	0	0	144		





© 2023 CACI Limited and all other applicable third party notices (Acorn) can be found at ww

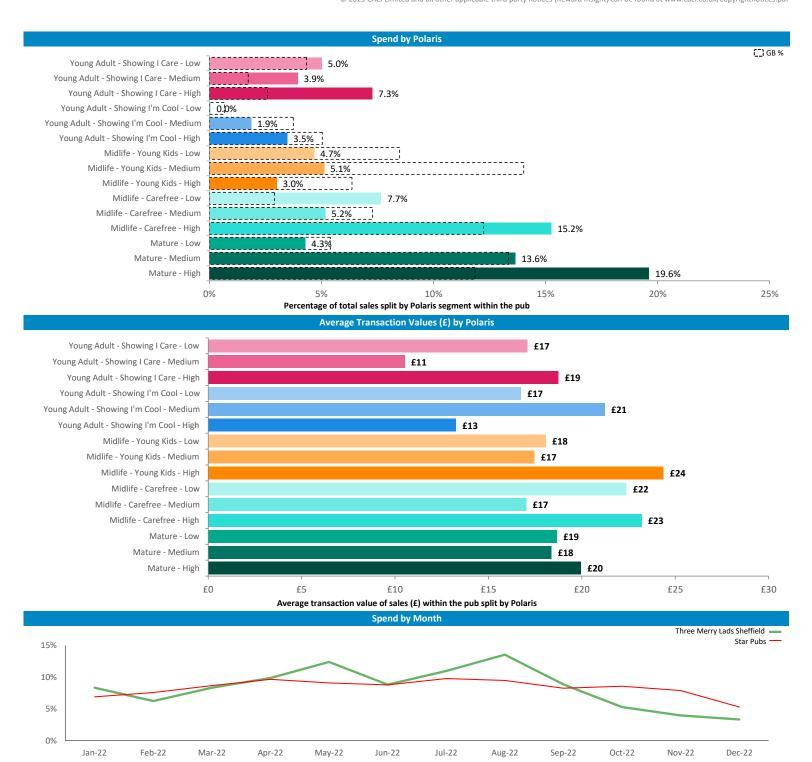




Transactional Data Summary - Three Merry Lads Sheffield



© 2023 CACI Limited and all other applicable third party notices (Reward Insight) can be found at www.caci.co.uk/copyrightnotices.pdi

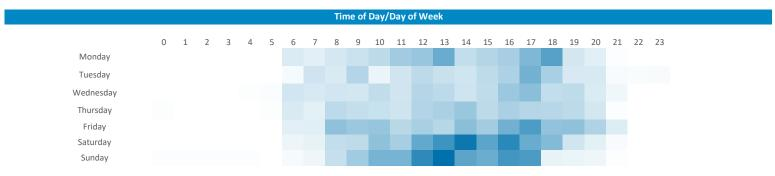




Mobile Data Summary - Three Merry Lads Sheffield



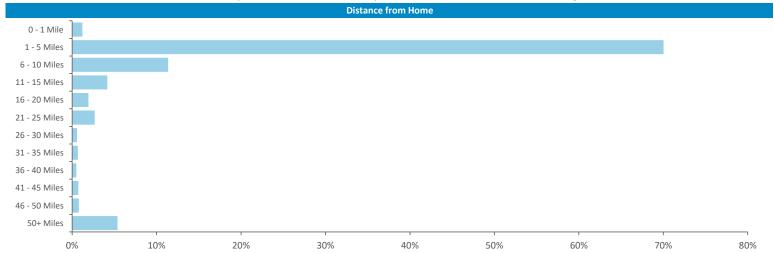
© 2023 CACI Limited and all other applicable third party notices (©2022, Digital Envoy. All Rights Reserved) can be found at www.caci.co.uk/copyrightnotices.pdi



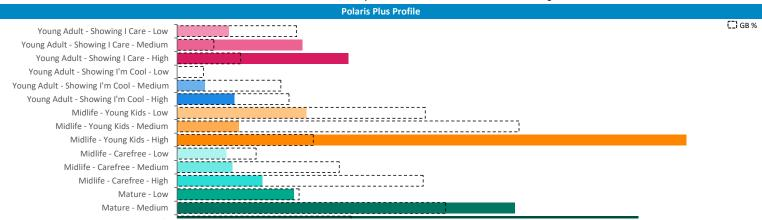
Time of day and day of week busyness from within a 60m radius of the pub calculated using GPS data



Seasonality of footfall from within 60m of the pub. Over 100 index indicates it is busier than average



Illustrates how far those seen within 60m of the pub have travelled from their home location to get there

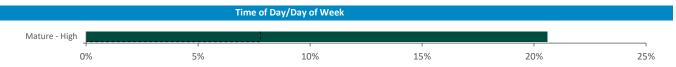




Mobile Data Summary - Three Merry Lads Sheffield



© 2023 CACI Limited and all other applicable third party notices (©2022, Digital Envoy. All Rights Reserved) can be found at www.caci.co.uk/copyrightnotices.pd



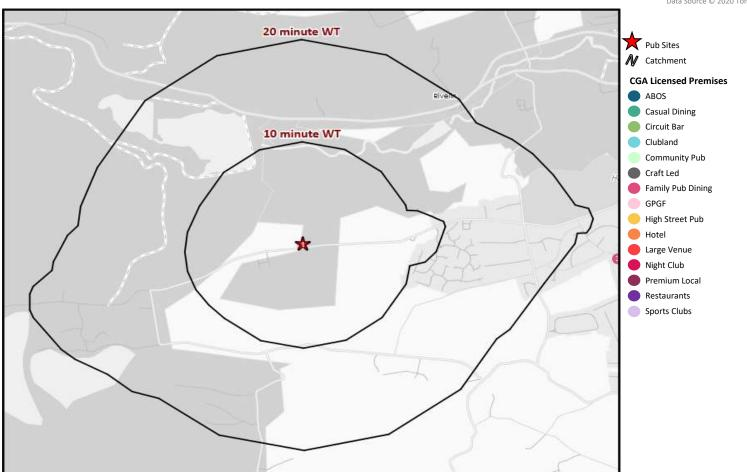
Polaris profile of people passing within 60m of the pub, these represent the potential customers walking past the door



CGA Summary - Three Merry Lads Sheffield



© 2023 CACI Limited and all other applicable third party notices (CGA) can be found at www.caci.co.uk/copyrightnotices.pdf



Nearest 20 Pubs								
Ref. Name	Postcode	Operator	Segment	Distance (miles)				
1 Sportsman	S 10 4LJ	Stonegate Pub Company	Family Pub Dining	0.0				
1 Three Merry Lads	S 10 4LJ	Star Pubs & Bars	GPGF	0.0				
3 Shiny Sheff	S 10 4EP	Marston's	Family Pub Dining	1.1				