

Catchment Summary - Park Gate Inn Cannock Wood



© 2023 CACI Limited and all other applicable third party notices (Acorn, Population Estimates and Projections, Up to Date Demographics) can be found at www.caci.co.uk/copyrightnotices.pdf

		© 2023 CACI Limited and all other applicable third party notices (Ac Over GB Average										*WT= Walktim	e, **DT= Drivetime	
	Around GB Average				Catchment Size (Counts)				Index vs GB Average					
		Under GB Ave	rage				10 min WT	*	20 min WT*	20 mir	DT**	10 min WT*	20 min WT*	20 min DT**
		Population					902		1,326	212	,112	17	9	56
												Population & Adults	18+ index is based o	n all pubs
		Adults 18+					758		1,126		,163	17	6	57
		Competition					1		3	2:		7	9	60
		Adults 18+ pe					758		375		34	92	45	95
		% Adults Like	ly to Drink				84.5%		85.6%	83.	0%	103	104	101
		Low					0.0%		0.0%	21.	5%	0	0	84
	Affluence	Medium					15.7%		12.6%	47.	7%	40	32	121
		High					84.3%		87.4%	29.	7%	251	261	89
*Affli	uence does not include Not Private H	ouseholds												
		18-24					43		71	13,		59	66	80
		25-34					87		104	26,		73	59	93
	Age Profile	35-44					99		131	25,		85	77	95
		45-64					288		441	58,		125	130	107
		65+					241		379	46,	0/4	140	150	114
300 - 2250 - 200 - 1150 - 100 - 50 -	18-24 25-34 35 ■ 10 mir	5-44 45-64 n WT*	65+	400 - 350 - 300 - 250 - 200 - 150 - 100 - 50 - 11	8-24 2	25-34 ■ 20	35-44 0 min WT*	45-64	65+	60,000 - 50,000 - 40,000 - 30,000 - 20,000 - 0 -	18-24	25-34 3: ■ 20 min	5-44 45-64 DT**	1 65+
					Catchment Size (Counts)			Index vs GB Average		age				
							10 min WT	*	20 min WT*	20 mir	DT**	10 min WT*	20 min WT*	20 min DT**
	Gender	Male					431 (48%))	633 (48%)	104,49	2 (49%)	97	97	100
	Gender	Female					471 (52%)	1	693 (52%)	107,62	0 (51%)	103	103	100
		Employed: Full	l-time				254 (39%))	367 (38%)	64,954	1 (43%)	94	91	103
		Employed: Par	t-time				95 (15%)		134 (14%)	21,859	(14%)	113	106	111
	Economic Status	Self employed					83 (13%)		128 (13%)	13,29	5 (9%)	134	138	92
	(16-74)	Unemployed					15 (2%)		16 (2%)		5 (2%)	97	69	100
		Retired					136 (21%)		214 (22%)	25,188	3 (17%)	152		

See the Glossary page for further information on the above variables

Other

Total Worker Count

67 (10%)

247

113 (12%)

364

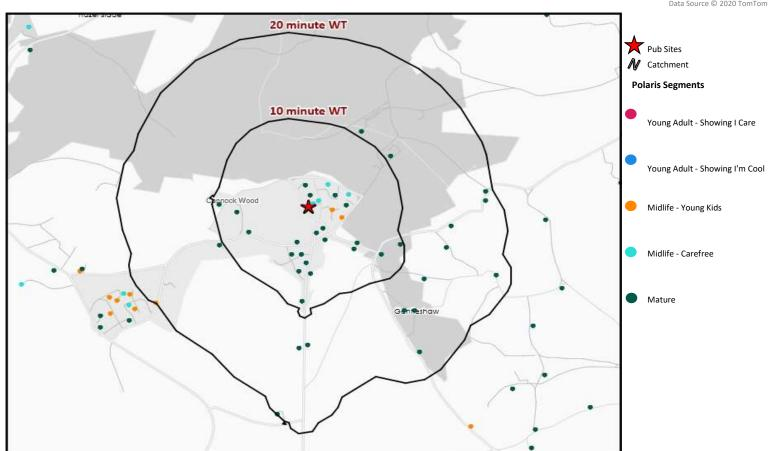
23,180 (15%)

94,812





© 2023 CACI Limited and all other applicable third party notices (Acorn) can be found at www.caci.co



Polaris Profile by Catchment

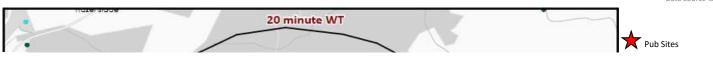
*WT= Walktime, **DT= Drivetime

W Walking 51 Silver							
	P	opulation Cou	nt	Index vs GB average			
Polaris Segment	10 min WT*	20 min WT*	20 min DT**	10 min WT*	20 min WT*	20 min DT**	
Young Adult - Showing I Care	0	0	670	0	0	4	
Young Adult - Showing I'm Cool	0	0	5,814	0	0	37	
Midlife - Young Kids	104	118	57,014	44	33	107	
Midlife - Carefree	144	144	47,466	90	61	133	
Mature	510	864	57,249	240	274	120	
Not Private Households	0	0	1,950	0	0	80	
Total	758	1,126	170,163				



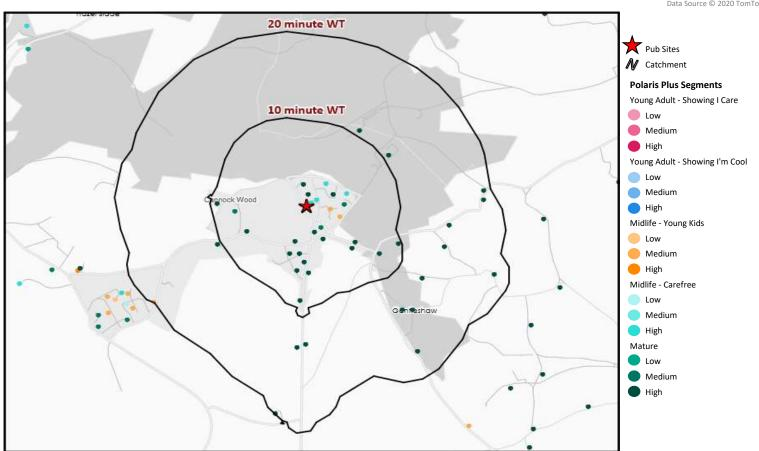


© 2023 CACI Limited and all other applicable third party notices (Acorn) can be found at www.caci.co





© 2023 CACI Limited and all other applicable third party notices (Acorn) can be found at www.caci.co.



Polaris Plus Profile by Catchment

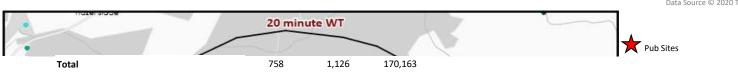
*WT= Walktime, **DT= Drivetime

	*WI= Walktime, **DI= Drivetime						
	P	opulation Cou	nt	Index vs GB average			
Polaris Plus Segment	10 min WT*	20 min WT*	20 min DT**	10 min WT*	20 min WT*	20 min DT**	
Young Adult - Showing I Care							
Low	0	0	23	0	0	0	
Medium	0	0	0	0	0	0	
High	0	0	647	0	0	11	
Young Adult - Showing I'm Cool							
Low	0	0	0	0	0	0	
Medium	0	0	1,941	0	0	31	
High	0	0	3,873	0	0	51	
Midlife - Young Kids							
Low	0	0	13,411	0	0	71	
	104	118	28,596	92	70	113	
High	0	0	15,007	0	0	164	
Midlife - Carefree							
Low	0	0	9,803	0	0	169	
	0	0	21,054	0	0	184	
High	144	144	16,609	174	117	89	
Mature							
Low	0	0	13,329	0	0	132	
Medium	15	24	29,523	16	17	137	
High	495	840	14,397	696	795	90	
Not Private Households	0	0	1,950	0	0	80	





© 2023 CACI Limited and all other applicable third party notices (Acorn) can be found at www.caci.co

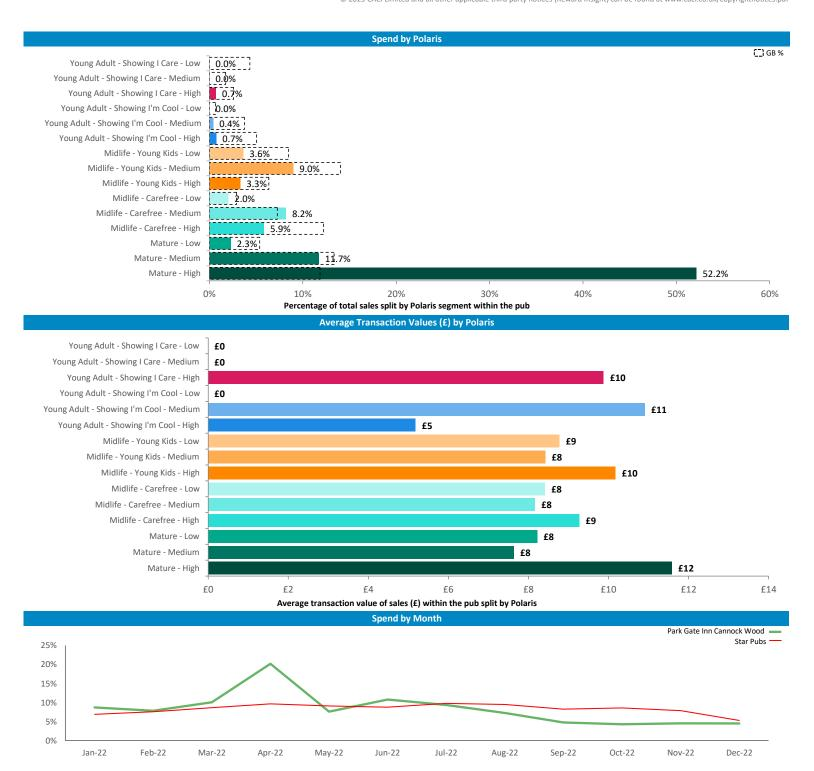




Transactional Data Summary - Park Gate Inn Cannock Wood



© 2023 CACI Limited and all other applicable third party notices (Reward Insight) can be found at www.caci.co.uk/copyrightnotices.pdi






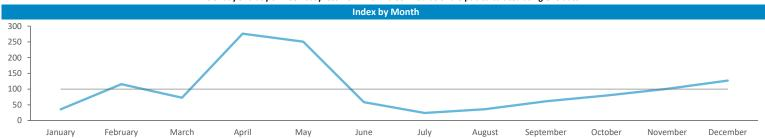
Mobile Data Summary - Park Gate Inn Cannock Wood



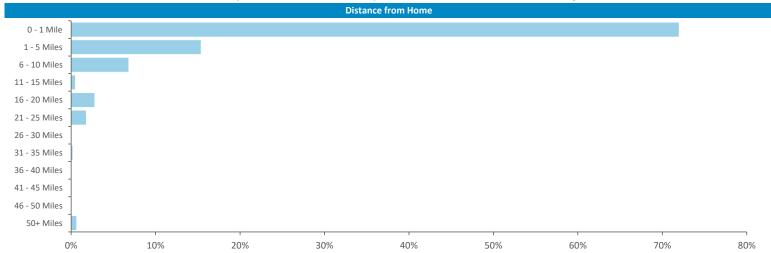
© 2023 CACI Limited and all other applicable third party notices (©2022, Digital Envoy. All Rights Reserved) can be found at www.caci.co.uk/copyrightnotices.pd



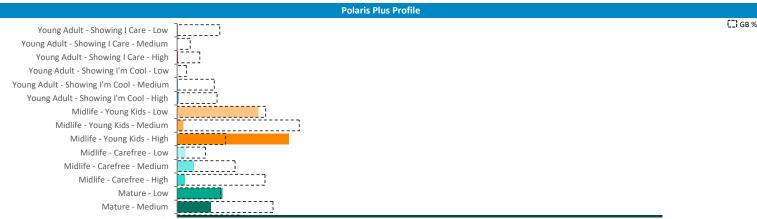
Time of day and day of week busyness from within a 60m radius of the pub calculated using GPS data



Seasonality of footfall from within 60m of the pub. Over 100 index indicates it is busier than average



Illustrates how far those seen within 60m of the pub have travelled from their home location to get there

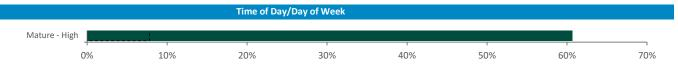




Mobile Data Summary - Park Gate Inn Cannock Wood



© 2023 CACI Limited and all other applicable third party notices (©2022, Digital Envoy. All Rights Reserved) can be found at www.caci.co.uk/copyrightnotices.pd



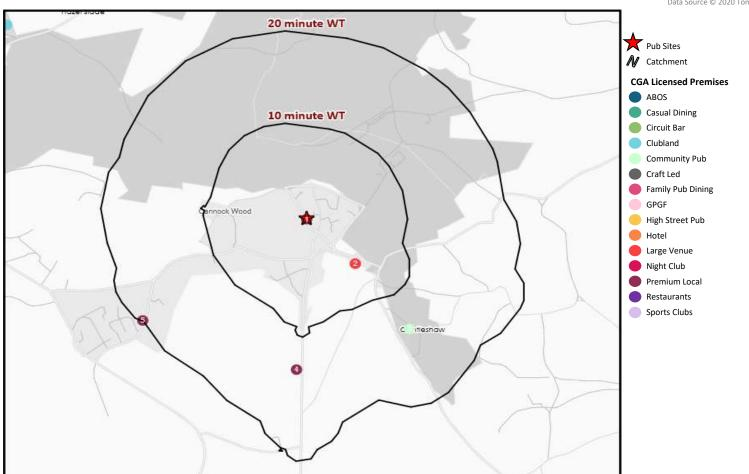
Polaris profile of people passing within 60m of the pub, these represent the potential customers walking past the door



CGA Summary - Park Gate Inn Cannock Wood



© 2023 CACI Limited and all other applicable third party notices (CGA) can be found at www.caci.co.uk/copyrightnotices.pdf



Nearest 20 Pubs								
Ref.	Name	Postcode	Operator	Segment	Distance (miles)			
1	Park Gate Hotel	WS15 4RN	Star Pubs & Bars	Premium Local	0.0			
2	Cannock Wood And Gentleshaw Road Village Hall	WS15 4NB	Independent Free	Large Venue	0.3			
3	Ye Olde Windmill	WS15 4NF	Independent Free	Community Pub	0.6			
4	Redmore Inn	WS15 4RU	Punch Pub Company	Premium Local	0.6			
5	Rag	WS12 0QD	Independent Free	Premium Local	0.7			