

Catchment Summary - Brunswick Inn Swansea



© 2023 CACL limited and all other applicable third party notices (Acorn, Population Estimates and Projections, United and all other applicable third party notices (Acorn, Population Estimates and Projections, United Date Demographics) can be found at www.caci co.uk/convrightnotices and

	Over GB Average			,	i, Up to Date Demograp			e, **DT= Drivetim	
Around GB Average			Ca	Catchment Size (Counts)			Index vs GB Average		
	Under GB Averag	e	10 min WT*	20 min WT*	20 min DT**	10 min WT*	20 min WT*	20 min DT**	
	Population		11,729	29,567	277,773	222	203	73	
						Population & Adults	18+ index is based o	n all pubs	
	Adults 18+		10,544	26,015	225,558	242	145	75	
	Competition Pul	os	30	67	319	200	209	88	
	Adults 18+ per C	<u> </u>	351	388	707	43	47	86	
	% Adults Likely t	o Drink	83.2%	83.7%	82.6%	101	102	100	
	Low		24.9%	30.7%	24.2%	97	120	94	
Affluence	Medium		42.9%	44.2%	52.9%	109	112	135	
	High		26.6%	22.1%	22.1%	79	66	66	
*Affluence does not include Not Priva	ate Households								
	18-24		3,841	8,957	30,464	404	374	135	
	25-34		2,346	5,390	39,926	151	137	108	
Age Profile	35-44		1,307	3,217	33,477	87	85	94	
	45-64		1,683	4,881	66,720	56	65	94	
	65+		1,367	3,570	54,971	61	63	104	
000 - 500 - 000 - 500 - 000 - 500 - 000 - 500 - 0 - 18-24 25-34	35-44 45-64	9,000 - 8,000 - 7,000 - 6,000 - 5,000 - 4,000 - 3,000 - 2,000 - 1,000 - 0	4 25-34 35-44 4	5-64 65+	70,000 - 60,000 - 50,000 - 40,000 - 30,000 - 20,000 - 10,000 - 18-24	25-34 3.	5-44 45-64	1 65+	
■ 10 min WT*			Catchment Size (Counts)		■ 20 min DT** Index vs GB Average				
			10 min WT*	20 min WT*	20 min DT**	10 min WT*	20 min WT*	20 min DT**	
Constant	Male		6,876 (59%)	16,634 (56%)	138,543 (50%)	119	114	101	
Gender	Female		4,853 (41%)	12,933 (44%)	139,230 (50%)	82	87	99	
	Employed: Full-ti	me	2,172 (22%)	5,643 (23%)	74,313 (36%)	52	55	87	
	Employed: Part-ti		847 (8%)	2,049 (8%)	27,614 (13%)	65	64	104	
Economic Status	Self employed		733 (7%)	1,628 (7%)	12,979 (6%)	76	69	66	
	Unemployed		225 (2%)	564 (2%)	4,774 (2%)	94	96	98	
(16-74)	Onemployeu		223 (270)	304 (270)	4,774 (270)	94	90	90	

See the Glossary page for further information on the above variables

Other

Total Worker Count

5,409 (54%)

7,895

12,871 (52%)

21,287

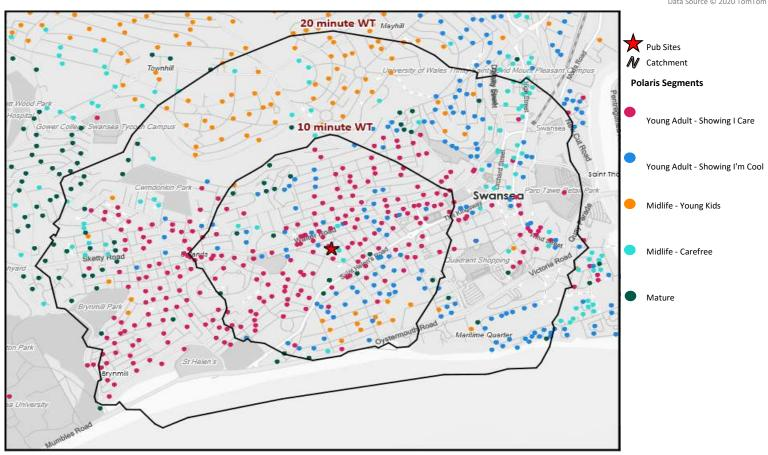
53,273 (26%)

152,442





© 2023 CACI Limited and all other applicable third party notices (Acorn) can be found at www.caci.co.uk/copyrig



Polaris Profile by Catchment

*WT= Walktime, **DT= Drivetime

						-,
	Population Count			Index vs GB average		
Polaris Segment	10 min WT*	20 min WT*	20 min DT**	10 min WT*	20 min WT*	20 min DT**
Young Adult - Showing I Care	6,804	13,409	17,043	723	578	85
Young Adult - Showing I'm Cool	1,875	4,419	22,678	193	185	109
Midlife - Young Kids	679	3,797	67,136	20	46	95
Midlife - Carefree	195	1,878	49,383	9	34	104
Mature	394	1,721	67,472	13	24	107
Not Private Households	597	791	1,846	394	211	57
Total	10,544	26,015	225,558			





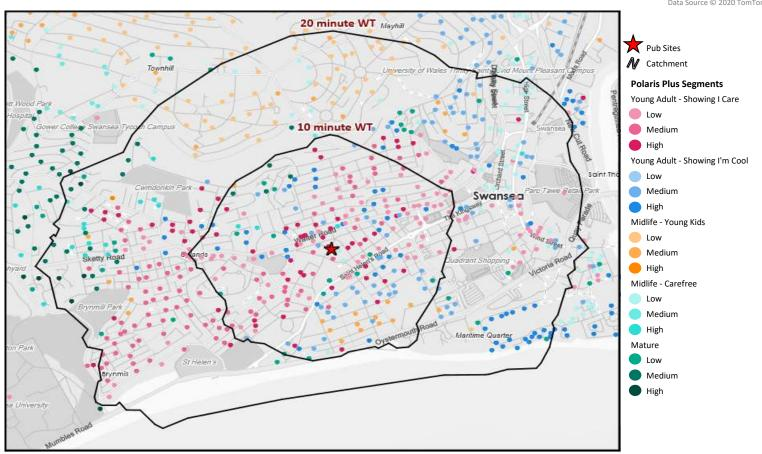
© 2023 CACI Limited and all other applicable third party notices (Acorn) can be found at ww







© 2023 CACI Limited and all other applicable third party notices (Acorn) can be found at www.c



Polaris Plus Profile by Catchment

*\^/T_	Walktime.	**DT_	Drivotimo
VV I =	waiktime,	DI=	Drivetime

				WI- Walktille, DI- Dilvetille				
	F	Population Count			Index vs GB average			
Polaris Plus Segment	10 min WT*	20 min WT*	20 min DT**	10 min WT*	20 min WT*	20 min DT**		
Young Adult - Showing I Care								
Low	2,185	3,183	5,030	494	292	53		
Medium	2,701	7,158	7,551	1,879	2,018	246		
High	1,918	3,068	4,462	540	350	59		
Young Adult - Showing I'm Cool								
Low	0	0	0	0	0	0		
Medium	1,059	2,284	14,169	272	237			
High	816	2,135	8,509	173	183	84		
Midlife - Young Kids								
Low	0	2,214	21,693	0	77	87		
	679	1,547	35,202	43	40	105		
High	0	36	10,241	0	3	84		
Midlife - Carefree								
Low	103	1,402	11,389	29				
	25	25	27,128	4	1	179		
High	67	451	10,866	6	16	44		
Mature								
Low	335	1,191	16,396	54	77	122		
Medium	59	481	35,379	4	15	124		
High	0	49	15,697	0	2	74		
Not Private Households	597	791	1.846	394	211	57		





© 2023 CACI Limited and all other applicable third party notices (Acorn) can be found at www

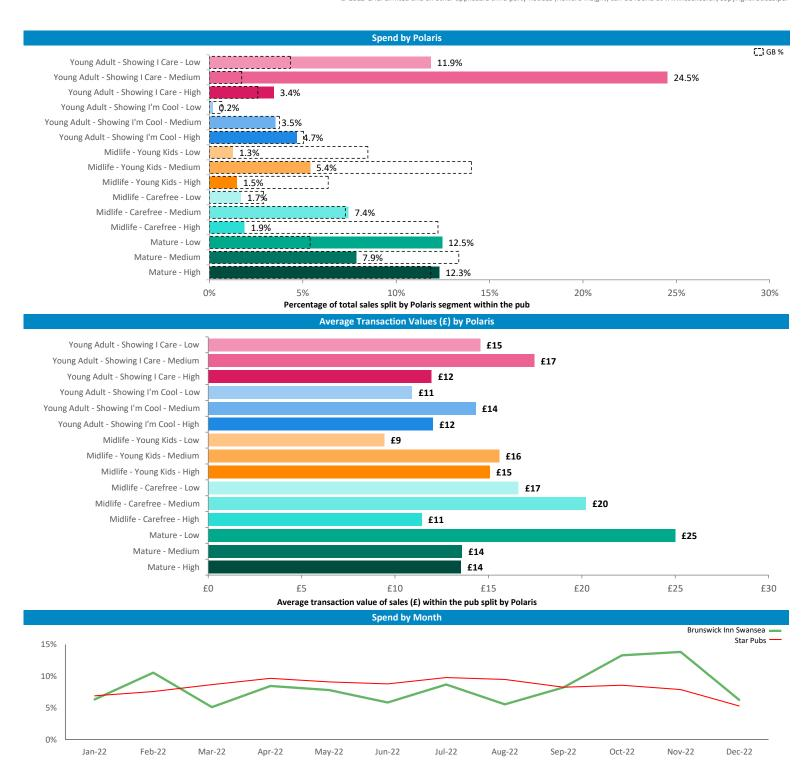




Transactional Data Summary - Brunswick Inn Swansea



© 2023 CACI Limited and all other applicable third party notices (Reward Insight) can be found at www.caci.co.uk/copyrightnotices.pdf






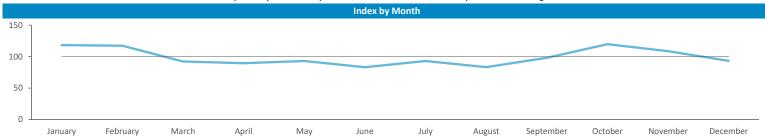
Mobile Data Summary - Brunswick Inn Swansea



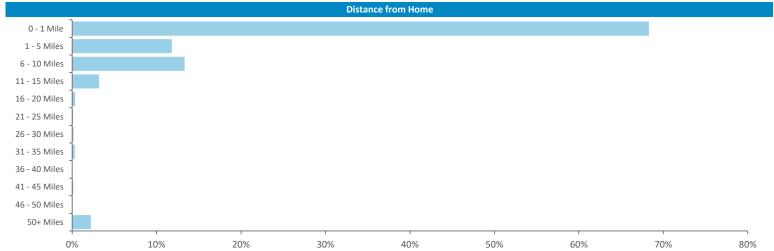
© 2023 CACI Limited and all other applicable third party notices (©2022, Digital Envoy. All Rights Reserved) can be found at www.caci.co.uk/copyrightnotices.pd



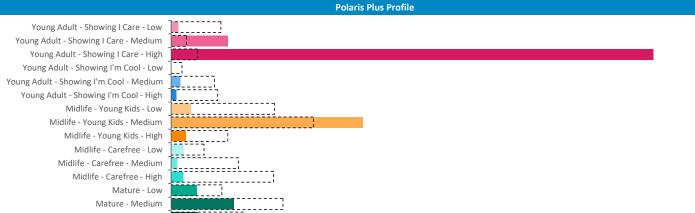
Time of day and day of week busyness from within a 60m radius of the pub calculated using GPS data



Seasonality of footfall from within 60m of the pub. Over 100 index indicates it is busier than average



Illustrates how far those seen within 60m of the pub have travelled from their home location to get there



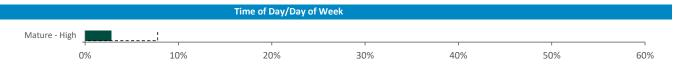
([]) GB %



Mobile Data Summary - Brunswick Inn Swansea



© 2023 CACI Limited and all other applicable third party notices (©2022, Digital Envoy. All Rights Reserved) can be found at www.caci.co.uk/copyrightnotices.pd



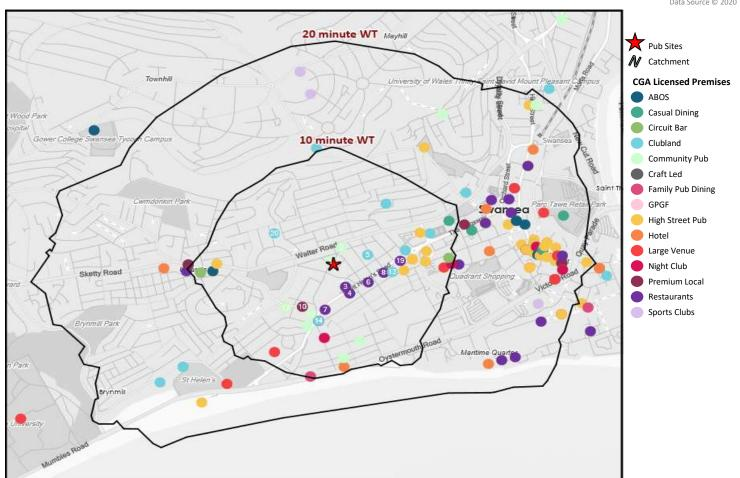
Polaris profile of people passing within 60m of the pub, these represent the potential customers walking past the door



CGA Summary - Brunswick Inn Swansea



2023 CACI Limited and all other applicable third party notices (CGA) can be found at www.caci.co.uk/copyrightnotices.pdf



	Nearest 20 Pubs				
Ref.	Name	Postcode	Operator	Segment	Distance (miles)
1	Brunswick Inn	SA 1 4HS	Star Pubs & Bars	Community Pub	0.0
2	St George Hotel	SA 1 5NN	Admiral Taverns Ltd	Community Pub	0.1
3	Viswam Bar & Restaurant	SA 1 4DE	Independent Free	Restaurants	0.1
4	Topo Gigio Restaurant & Wine Bar	SA 1 4BD	Independent Free	Restaurants	0.1
5	Swansea Lawn Tennis Club	SA 1 4HH	Independent Free	Clubland	0.1
6	Underground Restaurant	SA 1 4AY	Independent Free	Restaurants	0.1
7	Rose Indienne	SA 1 4BG	Independent Free	Restaurants	0.2
8	Bellitalia Ristorante & Caffe	SA 1 4AP	Independent Free	Casual Dining	0.2
8	Istanbul	SA 1 4AP	Independent Free	Restaurants	0.2
10	Bryn-Y-Mor Hotel	SA 1 4JQ	Greene King	Community Pub	0.2
10	Westbourne	SA 1 4JQ	Stonegate Pub Company	Premium Local	0.2
12	Hayes & Beale	SA 1 4JG	Independent Free	Community Pub	0.2
13	New Wyndham	SA 1 3HZ	Independent Free	Clubland	0.2
14	Maharani Restaurant	SA 1 4BQ	Independent Free	Restaurants	0.2
14	Anarkali Tandoori Restaurant	SA 1 4BQ	Independent Free	Restaurants	0.2
14	Swansea Masonic Hall	SA 1 4BQ	Independent Free	Clubland	0.2
17	Hoogah	SA 1 4JJ	Independent Free	High Street Pub	0.2
17	Mill	SA 1 4JJ	Stonegate Pub Company	Community Pub	0.2
19	Vojon	SA 1 4AW	Independent Free	Restaurants	0.2
20	Liberal Social Club Institute	SA 1 6DT	Independent Free	Clubland	0.2