

# **Catchment Summary - Callum's Bar Johnstone**



© 2023 CACL Limited and all other applicable third party notices (Acorn. Population Estimates and Projections. Up to Date Demographics) can be found at www.caci.co.uk/convigibilitontices.ndd

	© 2023 CACI Limited and all other applicable to the common of the common	, ,		,	, , , , , , , , , , , , , , , , , , , ,	.,		ne, **DT= Drivetim	
Around GB Average			Ca	Catchment Size (Counts)			Index vs GB Average		
	Under GB Average		10 min WT*	20 min WT*	20 min DT**	10 min WT*	20 min WT*	20 min DT**	
	Population		4,022	12,878	546,274	76	88	144	
						Population & Adult	s 18+ index is based o	on all pubs	
	Adults 18+		3,394	10,686	450,475	78	60	151	
	Competition Pubs		14	18	613	93	56	169	
	Adults 18+ per Competition Pu	ıb	242	594	735	29	72	89	
	% Adults Likely to Drink		80.3%	80.3%	81.7%	97	97	99	
	Low		51.3%	55.6%	46.8%	200	217	182	
Affluence	Medium		32.5%	29.0%	25.9%	83	74	66	
	High		14.6%	12.6%	25.9%	44	38	77	
*Affluence does not include Not Private	Households								
	18-24		265	916	53,614	81	88	121	
	25-34		577	1,731	95,100	108	101	131	
Age Profile	35-44		470	1,483	74,431	91	89	106	
	45-64		1,245	3,678	137,014	121	112	98	
	65+		837	2,878	90,316	109	117	86	
1,400	4,000		_		160,000				
1,200 -	3,500	-			140,000 -				
1,000 -	3,000	-			120,000 -				
800 -	2,500				100,000 -	_			
800	2,000	_			80,000 -				
600	1,500				60,000				
400 -	1,300				00,000				
400	1,000				40,000 -				
200 -	500	-			20,000 -				
0					0				
	35-44 45-64 65+	18-24 2	25-34 35-44 45	5-64 65+	18-24	25-34	35-44 45-6	4 65+	
■ 10 mi	in WT*		■ 20 min WT*			■ 20 min	DT**		
			Catchment Size (Counts)		Index vs GB Average				
			10 min WT*	20 min WT*	20 min DT**	10 min WT*	20 min WT*	20 min DT*	
	Male		1,961 (49%)	6,163 (48%)	267,398 (49%)	99	97	99	
Gender	Female		2,061 (51%)	6,715 (52%)	278,876 (51%)	101	103	101	
	Employed: Full-time		1,268 (42%)	3,769 (40%)	171,180 (41%)	100	96	98	
	Employed: Part-time		348 (11%)	1,155 (12%)	47,121 (11%)	88	94	86	
Economic Status	Self employed		125 (4%)	407 (4%)	23,703 (6%)	43	45	59	
(16-74)	Unemployed		100 (3%)	352 (4%)	13,500 (3%)	139	157	135	

See the Glossary page for further information on the above variables

Other

**Total Worker Count** 

671 (22%)

2,372

2,136 (23%)

3,981

110,535 (26%)

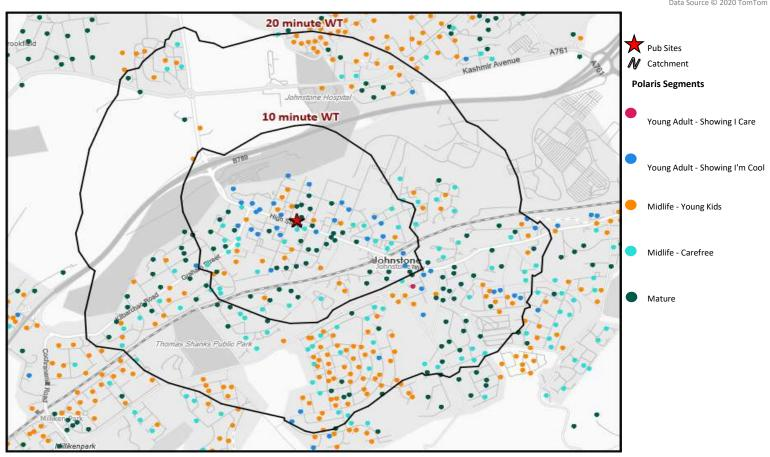
303,678

112





© 2023 CACI Limited and all other applicable third party notices (Acorn) can be found at www.caci.co.uk/cop



#### Polaris Profile by Catchment


\*WT= Walktime, \*\*DT= Drivetime

						,
	Population Count			Index vs GB average		
Polaris Segment	10 min WT*	20 min WT*	20 min DT**	10 min WT*	20 min WT*	20 min DT**
Young Adult - Showing I Care	0	61	57,944	0	6	
Young Adult - Showing I'm Cool	867	1,273	68,249		129	165
Midlife - Young Kids	568	3,426	129,030	53	102	91
Midlife - Carefree	812	2,489	97,472	114	111	103
Mature	1,094	3,137	91,367	115	105	72
Not Private Households	53	300	6,413	109	195	99
Total	3,394	10,686	450,475			





© 2023 CACI Limited and all other applicable third party notices (Acorn) can be found at www.ca







© 2023 CACI Limited and all other applicable third party notices (Acorn) can be found at www.caci.co



#### **Polaris Plus Profile by Catchment**


\*WT= Walktime, \*\*DT= Drivetime

					· · · · · · · · · · · · · · · · · · ·	c, D. D
	F	Opulation Count		Index vs GB average		
Polaris Plus Segment	10 min WT*	20 min WT*	20 min DT**	10 min WT*	20 min WT*	20 min DT**
Young Adult - Showing I Care	·					
Low	0	0	52,483	0	0	278
Medium	0	0	1,101	0	0	18
High	0	61	4,360	0	17	29
Young Adult - Showing I'm Cool						
Low	0	0	354	0	0	8
Medium	588	759	25,667		192	
High	279	514	42,228		107	
Midlife - Young Kids						
Low	317	2,294	53,060	84	193	106
Medium	223	1,017	51,320	44	64	76
High	28	115	24,650	15	20	102
Midlife - Carefree						
Low	414	1,145	49,432	359	315	323
Medium	248	726	17,463	109	101	58
High	150	618	30,577	40	53	62
Mature						
Low	1,010	2,505	55,516	501	395	208
Medium	44	592	21,161	10	44	37
High	40	40	14,690	13	4	35
Not Private Households	53	300	6,413	109	195	99





© 2023 CACI Limited and all other applicable third party notices (Acorn) can be found at www

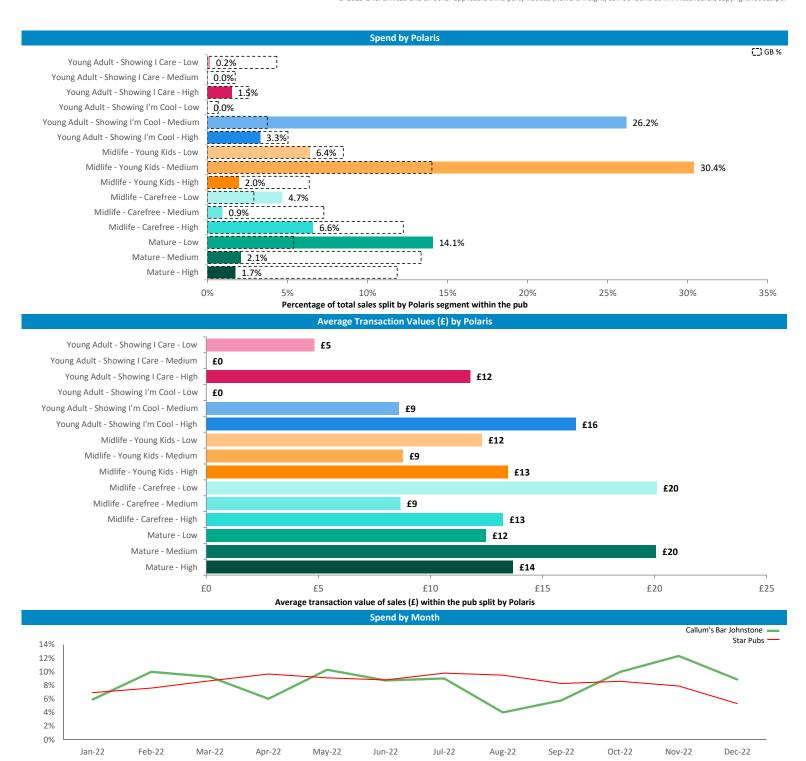




### Transactional Data Summary - Callum's Bar Johnstone



© 2023 CACI Limited and all other applicable third party notices (Reward Insight) can be found at www.caci.co.uk/copyrightnotices.pdf

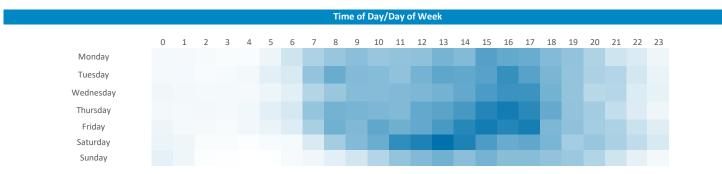




# Mobile Data Summary - Callum's Bar Johnstone



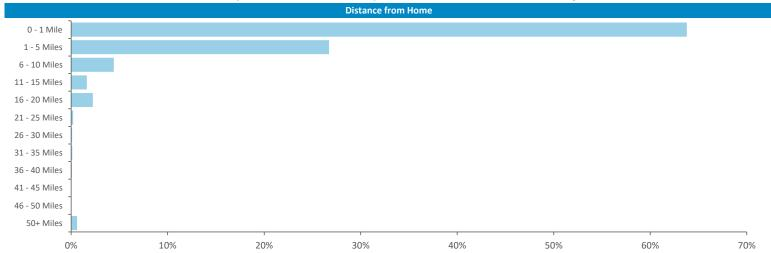
© 2023 CACI Limited and all other applicable third party notices (©2022, Digital Envoy. All Rights Reserved) can be found at www.caci.co.uk/copyrightnotices.pd



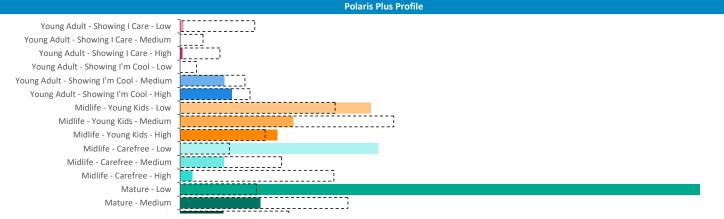
Time of day and day of week busyness from within a 60m radius of the pub calculated using GPS data



Seasonality of footfall from within 60m of the pub. Over 100 index indicates it is busier than average



Illustrates how far those seen within 60m of the pub have travelled from their home location to get there  $\,$ 




([]) GB %



# **Mobile Data Summary - Callum's Bar Johnstone**



© 2023 CACI Limited and all other applicable third party notices (©2022, Digital Envoy. All Rights Reserved) can be found at www.caci.co.uk/copyrightnotices.pd



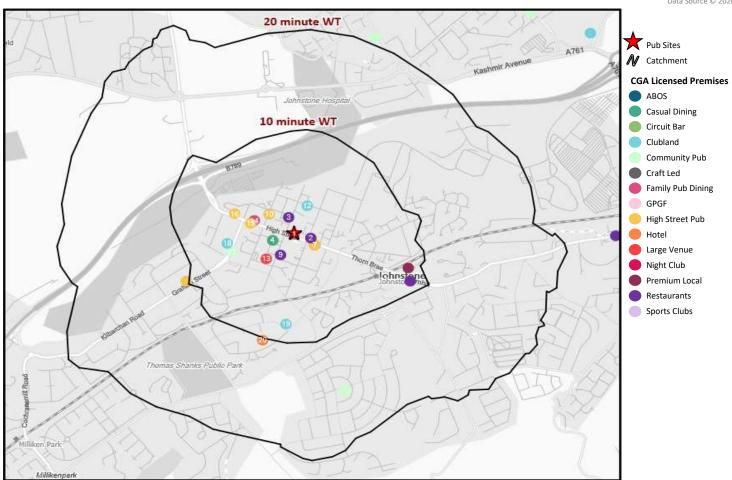
Polaris profile of people passing within 60m of the pub, these represent the potential customers walking past the door



# CGA Summary - Callum's Bar Johnstone



© 2023 CACI Limited and all other applicable third party notices (CGA) can be found at www.caci.co.uk/copyrightnoti



	Nearest 20 Pubs									
Ref	Name	Postcode	Operator	Segment	Distance (miles)					
1	Callums	PA 5 8AH	Star Pubs & Bars	Family Pub Dining	0.0					
2	Trattoria Roma	PA 5 8JX	Independent Free	Restaurants	0.1					
3	Spice Garden	PA 5 8AY	Independent Free	Restaurants	0.1					
4	Keystone	PA 5 8DT	Star Pubs & Bars	High Street Pub	0.1					
4	Nip Inn	PA 5 8DT	Rosemount Taverns	High Street Pub	0.1					
4	Papamacs Deli & Bistro	PA 5 8DT	Independent Free	Casual Dining	0.1					
7	New Globe Bingo	PA 5 8JU	Independent Free	Large Venue	0.1					
7	Globe Bar	PA 5 8JU	Independent Free	High Street Pub	0.1					
9	Shimla Pinks	PA 5 8DP	Independent Free	Restaurants	0.1					
10	Lodge Houston St Johnstone Social Club	PA 5 8AR	Independent Free	Clubland	0.1					
10	Rennies	PA 5 8AR	Independent Free	High Street Pub	0.1					
12	Lilybank Sports & Social Club	PA 5 8BQ	Independent Free	Clubland	0.1					
13	Johnstone Town Hall	PA 5 8FA	Independent Free	Large Venue	0.1					
14	Colliers	PA 5 8SG	Independent Free	Family Pub Dining	0.1					
15	New County Inn	PA 5 8QG	Independent Free	High Street Pub	0.2					
16	Twenty Ten	PA 5 8SP	Independent Free	High Street Pub	0.2					
17	Paddock	PA 5 8QJ	Independent Free	Community Pub	0.2					
18	United Services Club	PA 5 8QL	Independent Free	Clubland	0.2					
19	Johnstone Bowling Club	PA 5 8LR	Independent Free	Clubland	0.3					
20	Lynnhurst Hotel	PA 5 8LS	Manorview Hotels Ltd	Hotel	0.4					