

### **Catchment Summary - Malt Shovel Inn Bradford**



© 2023 CACI Limited and all other applicable third party notices (Acorn, Population Estimates and Projections, Up to Date Demographics) can be found at www.caci.co.uk/copyrightnotices.pdf

		Over GB Avera	ige							*WT= Walktime	e, **DT= Drivetir
	Around GB Average					Cat	chment Size (Cou	unts)	Inc	dex vs GB Aver	age
		Under GB Ave	rage		10	min WT*	20 min WT*	20 min DT**	10 min WT*	20 min WT*	20 min DT*
		Population				2,643	6,410	1,023,306	50	44	270
							·			18+ index is based or	all pubs
		Adults 18+				2,190	5,120	784,842	50	29	263
		Competition				5	10	1,071	33	31	296
			er Competition Pu	b		438	512	733	53	62	89
		% Adults Like	ely to Drink			82.6%	82.7%	79.6%	100	100	97
		Low				36.0%	27.8%	30.2%	140	108	118
	Affluence	Medium				36.4%	41.3%	41.5%	93	105	106
* A ffl	ience does not include Not Private l	High				27.6%	29.6%	26.9%	82	88	80
Allia	ence does not include Not invate i	18-24				172	465	117,183	80	89	141
		25-34				295	664	153,021	84	78	113
	Age Profile	35-44				286	751	133,787	84	91	102
		45-64				714	1,778	231,153	106	109	88
		65+				723	1,462	149,698	143	119	77
00 -	18-24 25-34 3 ■ 10 mi	:5-44 45-64 n WT*	1,400 1,200 1,000 800 600 400 200 0	18-24	25-34 ∶ ■ 20 mi	35-44 45- n WT*	64 65+	150,000 - 100,000 - 50,000 - 0	25-34 3 ■ 20 min	5-44 45-64 DT**	65+
						Catchment Size (Counts)			Index vs GB Average		
						Cat	chment Size (Col	arres)		lex vs GD Aver	age
					10	Cat min WT*	20 min WT*	20 min DT**	10 min WT*	20 min WT*	
	Gender	Male					<u> </u>				
	Gender	Male Female			1,3	min WT*	20 min WT*	20 min DT**	10 min WT*	20 min WT*	20 min DT
	Gender		l-time		1,3 1,3	min WT* 815 (50%)	20 min WT* 3,138 (49%)	20 min DT** 506,841 (50%)	10 min WT*	<b>20 min WT*</b> 99	20 min DT
	Gender	Female			1,3 1,3	min WT* 315 (50%) 328 (50%)	20 min WT* 3,138 (49%) 3,272 (51%)	20 min DT**  506,841 (50%) 516,465 (50%)	10 min WT* 101 99	20 min WT*  99  101	20 min DT 100 100
	Economic Status	Female  Employed: Ful Employed: Par Self employed	t-time		1,3 1,3 85	min WT* 315 (50%) 328 (50%) 55 (45%)	3,138 (49%) 3,272 (51%) 1,984 (43%)	20 min DT**  506,841 (50%)  516,465 (50%)  292,275 (39%)  96,763 (13%)  54,389 (7%)	10 min WT*  101 99 108	99 101 104	20 min DT  100 100  95 101 77
		Female  Employed: Ful  Employed: Par	t-time		1,3 1,3 85 24	min WT*  215 (50%) 228 (50%) 25 (45%) 25 (13%)	20 min WT*  3,138 (49%) 3,272 (51%)  1,984 (43%) 640 (14%)	20 min DT**  506,841 (50%)  516,465 (50%)  292,275 (39%)  96,763 (13%)	10 min WT*  101 99  108 99	99 101 104 108	20 min DT  100 100 95 101

See the Glossary page for further information on the above variables

Other

**Total Worker Count** 

207 (11%)

672

586 (13%)

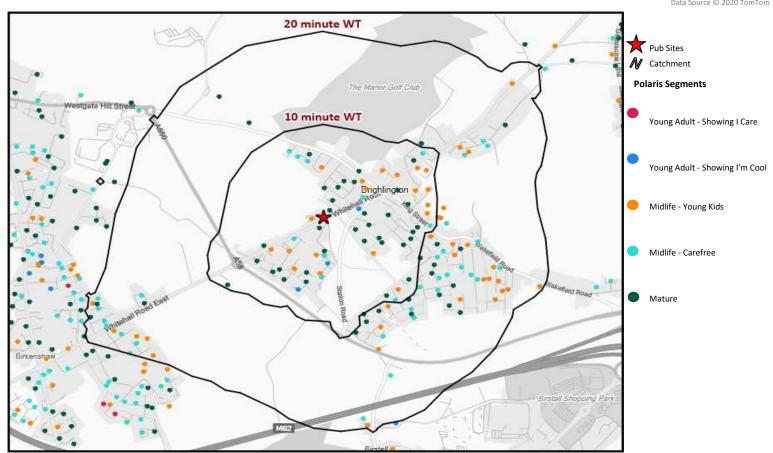
1,496

186,210 (25%)

496,173







#### Polaris Profile by Catchment

WT*	20 min WT*	20 min DT**		
	0	205		
	22	124		

Index vs GB average

\*WT= Walktime, \*\*DT= Drivetime

				_		
Polaris Segment	10 min WT*	20 min WT*	20 min DT**	10 min WT*	20 min WT*	20 min DT**
Young Adult - Showing I Care	0	0	143,534	0	0	
Young Adult - Showing I'm Cool	102	102	89,824	51	22	
Midlife - Young Kids	691	1,663	252,240	100	103	102
Midlife - Carefree	226	1,354	164,109	49	126	99
Mature	1,171	1,930	124,279	191	135	57
Not Private Households	0	71	10,856	0	96	96
Total	2,190	5,120	784,842			

**Population Count** 





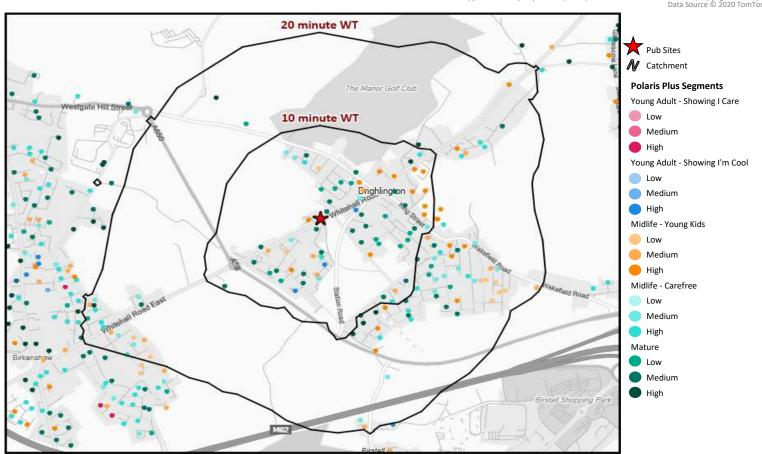
© 2023 CACI Limited and all other applicable third party notices (Acorn) can be found at wy







© 2023 CACI Limited and all other applicable third party notices (Acorn) can be found at www



#### Polaris Plus Profile by Catchment

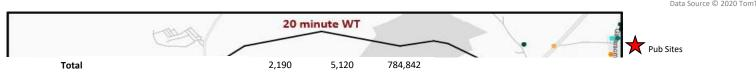
\*WT= Walktime, \*\*DT= Drivetime

					· vv i= vvaiktiiii	e, ···DI= Drivetime
	F	Population Cou	nt	Inc	dex vs GB aver	age
Polaris Plus Segment	10 min WT*	20 min WT*	20 min DT**	10 min WT*	20 min WT*	20 min DT**
Young Adult - Showing I Care						
Low	0	0	45,203	0	0	137
Medium	0	0	16,067	0	0	150
High	0	0	82,264	0	0	311
foung Adult - Showing I'm Cool						
Low	0	0	99	0	0	1
Medium	0	0	54,942	0	0	189
High	102	102	34,783	104	45	99
Aidlife - Young Kids						
Low	167	617	112,892	69	108	129
	176	395	107,541	54	52	92
High	348	651	31,807			75
اidlife - Carefree						
Low	0	0	38,197	0	0	143
Medium	143	719	81,394	97	209	154
High	83	635	44,518	35	114	52
/lature						
Low	621	804	40,718	478	265	87
Medium	479	1,001	66,041	173	154	66
High	71	125	17,520	35	26	24
lot Private Households	0	71	10,856	0	96	96





© 2023 CACI Limited and all other applicable third party notices (Acorn) can be found at ww

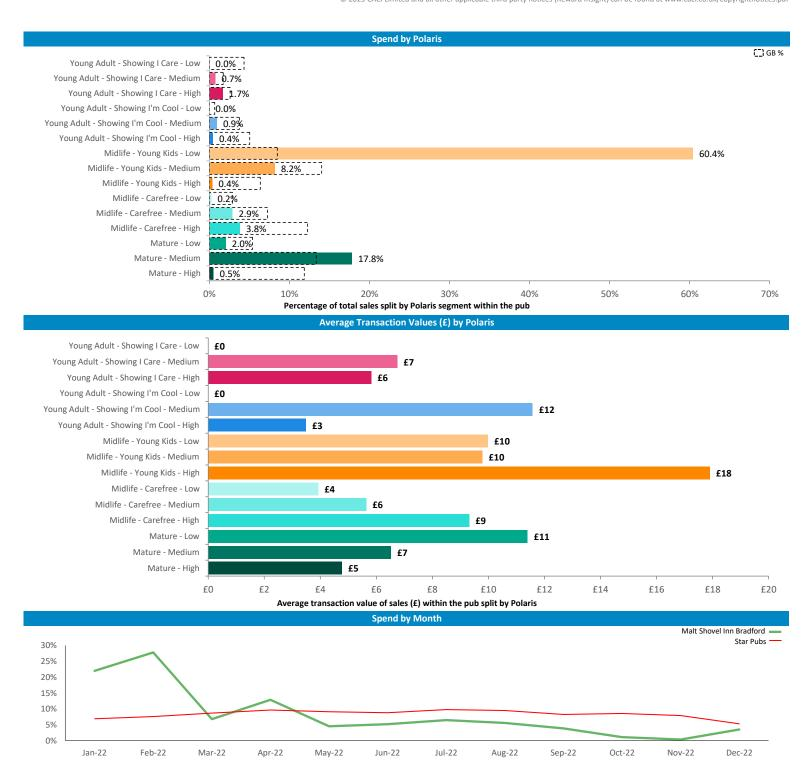




#### Transactional Data Summary - Malt Shovel Inn Bradford



© 2023 CACI Limited and all other applicable third party notices (Reward Insight) can be found at www.caci.co.uk/copyrightnotices.pdi

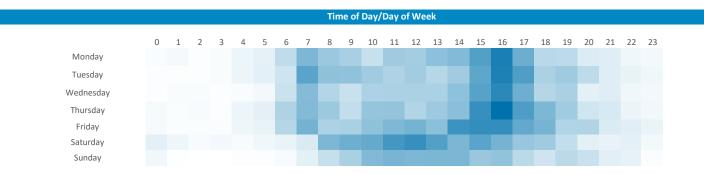




### **Mobile Data Summary - Malt Shovel Inn Bradford**



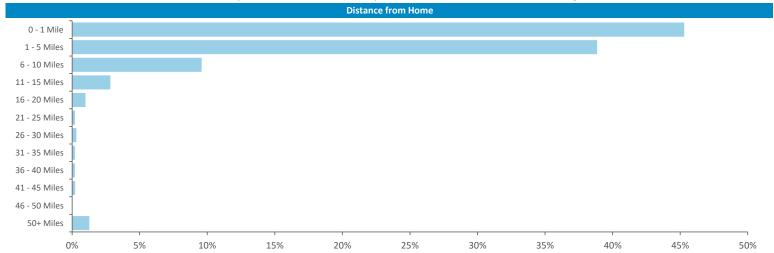
© 2023 CACI Limited and all other applicable third party notices (©2022, Digital Envoy. All Rights Reserved) can be found at www.caci.co.uk/copyrightnotices.pd



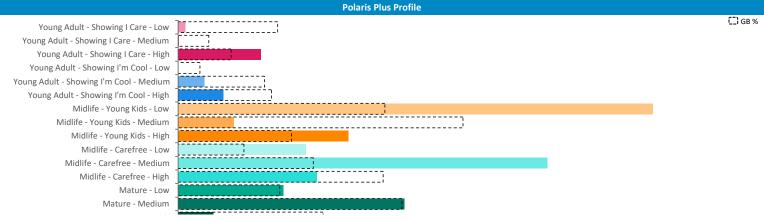
Time of day and day of week busyness from within a 60m radius of the pub calculated using GPS data



Seasonality of footfall from within 60m of the pub. Over 100 index indicates it is busier than average



Illustrates how far those seen within 60m of the pub have travelled from their home location to get there  $\,$ 

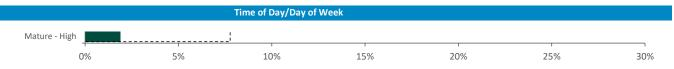




# **Mobile Data Summary - Malt Shovel Inn Bradford**



© 2023 CACI Limited and all other applicable third party notices (©2022, Digital Envoy. All Rights Reserved) can be found at www.caci.co.uk/copyrightnotices.pd



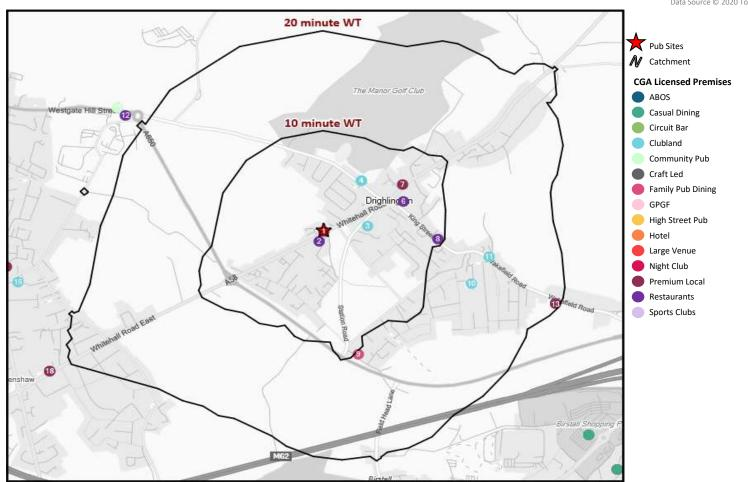
Polaris profile of people passing within 60m of the pub, these represent the potential customers walking past the door



### **CGA Summary - Malt Shovel Inn Bradford**



© 2023 CACI Limited and all other applicable third party notices (CGA) can be found at www.caci.co.uk/copyrightnotices.pdf



Nearest 20 Pubs								
Ref	Name	Postcode	Operator	Segment	Distance (miles)			
1	Malt Shovel Inn	BD11 1BB	Star Pubs & Bars	Premium Local	0.0			
2	Prashad	BD11 1AT	Independent Free	Restaurants	0.0			
3	Drighlington Cricket Club	BD11 1JU	Independent Free	Clubland	0.2			
4	Drighlington Tempest Constitutional Club	BD11 1AB	Independent Free	Clubland	0.2			
4	Manor Golf Club	BD11 1AB	Independent Free	Clubland	0.2			
6	Kings Cantonese Restaurant	BD11 1LW	Independent Free	Restaurants	0.3			
7	Spotted Cow	BD11 1LJ	Stonegate Pub Company	Premium Local	0.3			
8	Romanos	BD11 1EJ	*Other Small Retail Groups	Restaurants	0.4			
9	Railway	BD11 1JJ	Star Pubs & Bars	Family Pub Dining	0.5			
10	Adwalton Cricket Club	BD11 1HG	Independent Free	Clubland	0.5			
11	Drighlington Amateur Rugby Club	BD11 1DH	Independent Free	Clubland	0.6			
12	Nabwaab	BD 4 OSB	Independent Free	Restaurants	0.8			
13	Old Brickworks	BD11 1EA	Whitbread	Family Pub Dining	0.8			
13	New Inn	BD11 1EA	Independent Free	Premium Local	0.8			
15	Six Acres	BD 4 OSF	Independent Free	Community Pub	0.9			
16	Birkenshaw Liberal Club	BD11 2HT	Independent Free	Clubland	1.1			
17	Greyhound	BD 4 ORR	Greene King	Family Pub Dining	1.1			
18	Halfway House Inn	BD11 2EQ	Star Pubs & Bars	Premium Local	1.1			
18	Golden Fleece	BD11 2EQ	*Other Small Retail Groups	Premium Local	1.1			
20	Holiday Inn	BD 4 ORP	InterContinental Hotels Group	Hotel	1.1			