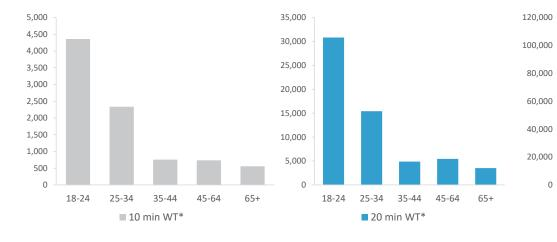


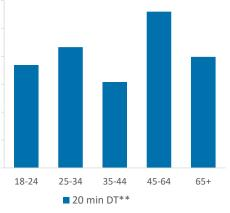
## **Catchment Summary - Doctors Orders Sheffield**



© 2023 CACI Limited and all other applicable third party notices (Acorn, Population Estimates and Projections, Up to Date Demographics) can be found at www.ca

	Over GB Average					*WT= Walktim	e, **DT= Drivetime
	Around GB Average	Catchment Size (Counts)			Index vs GB Average		
Under GB Average		10 min WT*	20 min WT*	20 min DT**	10 min WT*	20 min WT*	20 min DT**
	-						
	Population	9,651	65,961	518,420	182	453	137
					Population & Adults	18+ index is based o	n all pubs
	Adults 18+	8,742	60,067	413,609	201	336	138
	Competition Pubs	20	106	448	133	331	124
Adults 18+ per Competition Pub		437	567	923	53	69	112
% Adults Likely to Drink		80.6%	81.0%	81.3%	98	98	99
	Low	77.8%	66.1%	41.1%	303	258	160
Affluence	Medium	16.3%	19.7%	30.7%	41	50	78
	High	3.6%	8.2%	26.6%	11	25	79
*Affluence does not include Not Private	Households						
	18-24	4,360	30,812	73,774	557		175
	25-34	2,334	15,410	86,622	182	176	126
Age Profile	35-44	757	4,880	61,571	61	57	92
	45-64	733	5,441	112,026	30	32	85
	65+	558	3,524	79,616	30	28	80



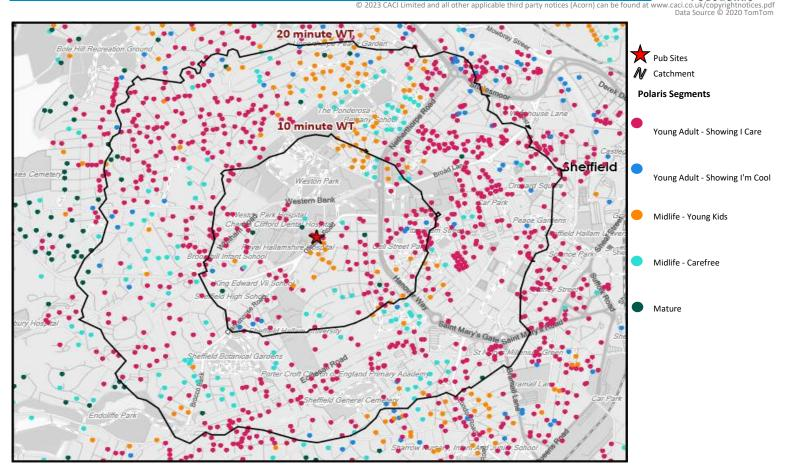


		Catchment Size (Counts)		Index vs GB Average			
		10 min WT*	20 min WT*	20 min DT**	10 min WT*	20 min WT*	20 min DT**
Gender	Male	5,510 (57%)	36,085 (55%)	259,740 (50%)	115	111	101
Genuer	Female	4,141 (43%)	29,876 (45%)	258,680 (50%)	85	90	99
	Employed: Full-time	1,865 (22%)	12,858 (22%)	137,007 (36%)	52	52	86
	Employed: Part-time	384 (4%)	2,787 (5%)	48,430 (13%)	34	36	97
Economic Status	Self employed	416 (5%)	2,582 (4%)	28,173 (7%)	51	46	77
(16-74)	Unemployed	156 (2%)	984 (2%)	10,384 (3%)	76	70	114
	Retired	323 (4%)	1,963 (3%)	46,343 (12%)	27	24	87
	Other	5,474 (64%)	37,888 (64%)	114,934 (30%)	322	325	151
	Total Worker Count	17,407	34,472	216,841			

See the Glossary page for further information on the above variables

Powered by InSite www.caci.co.uk

# **Polaris Summary - Doctors Orders Sheffield**



Polaris Profile by Catchment					
				*WT= Walktime	e, **DT= Drivetime
Р	opulation Cou	nt	Inc	lex vs GB avera	age
10 min WT*	20 min WT*	20 min DT**	10 min WT*	20 min WT*	20 min DT**
6,318	44,103	103,419	810	823	280
248	1,194	25,316	31	22	67
1,157	5,266	113,171	42	28	87
709	5,594	89,137	39	44	102
103	370	76,042	4	2	66
207	3,540	6,524			110
8,742	60,067	413,609			
	10 min WT* 6,318 248 1,157 709 103 207	Public Court   10 min WT* 20 min WT*   6,318 44,103   248 1,194   1,157 5,266   709 5,594   103 370   207 3,540	Population Count   10 min WT* 20 min WT* 20 min DT**   6,318 44,103 103,419   248 1,194 25,316   1,157 5,266 113,171   709 5,594 89,137   103 370 76,042   207 3,540 6,524	Population Count Inc   10 min WT* 20 min WT* 20 min DT** 10 min WT*   6,318 44,103 103,419 810   248 1,194 25,316 31   1,157 5,266 113,171 42   709 5,594 89,137 39   103 370 76,042 4   207 3,540 6,524 165	*WT= Walktime   INT Public Court   10 min WT* 20 min WT* 20 min DT** 10 min WT* 20 min WT*   6,318 44,103 103,419 810 823   248 1,194 25,316 31 22   1,157 5,266 113,171 42 28   709 5,594 89,137 39 44   103 370 76,042 4 2   207 3,540 6,524 165 410





# Polaris Summary - Doctors Orders Sheffield







### **Polaris Summary - Doctors Orders Sheffield**

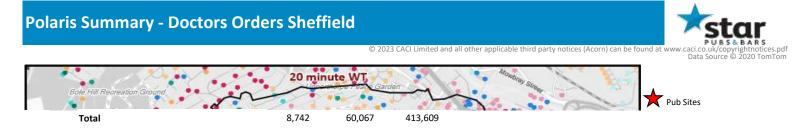


20 minute WT, Trub Sites N Catchment **Polaris Plus Segments** Young Adult - Showing I Care 10 minute WT Low Medium High Sheffield . Young Adult - Showing I'm Cool Weston Park Low Western Bank Medium High Midlife - Young Kids Low 🛑 Medium High Midlife - Carefree Low Medium nt Mary's Gate Ga High Mature 🕨 Low Medium High

	*WT= Walktime, **DT= Drivetime						
	P	Population Count			Index vs GB average		
Polaris Plus Segment	10 min WT*	20 min WT*	20 min DT**	10 min WT*	20 min WT*	20 min DT**	
Young Adult - Showing I Care							
Low	4,928	30,902	49,559	1,345	1,227	286	
Medium	1,390	11,433	14,714	1,166	1,396	261	
High	0	1,768	39,146	0	87		
Young Adult - Showing I'm Cool							
	131	411	481	146	67	11	
Medium	0	0	9,695	0	0	63	
High	117	783	15,140	30	29	82	
Midlife - Young Kids							
Low	1,148	4,666	71,901	118	70	156	
	9	317	35,005	1	4	57	
High	0	283	6,265	0	9	28	
Midlife - Carefree							
Low	515	3,433	27,252	173	168		
	0	47	34,299	0	1	123	
High	194	2,114	27,586	20	32	61	
Mature							
Low	75	315	20,741	14	9	84	
Medium	28	55	33,299	3	1	64	
High	0	0	22,002	0	0	57	
Not Private Households	207	3,540	6,524	165	410	110	

Polaris Plus Profile by Catchment



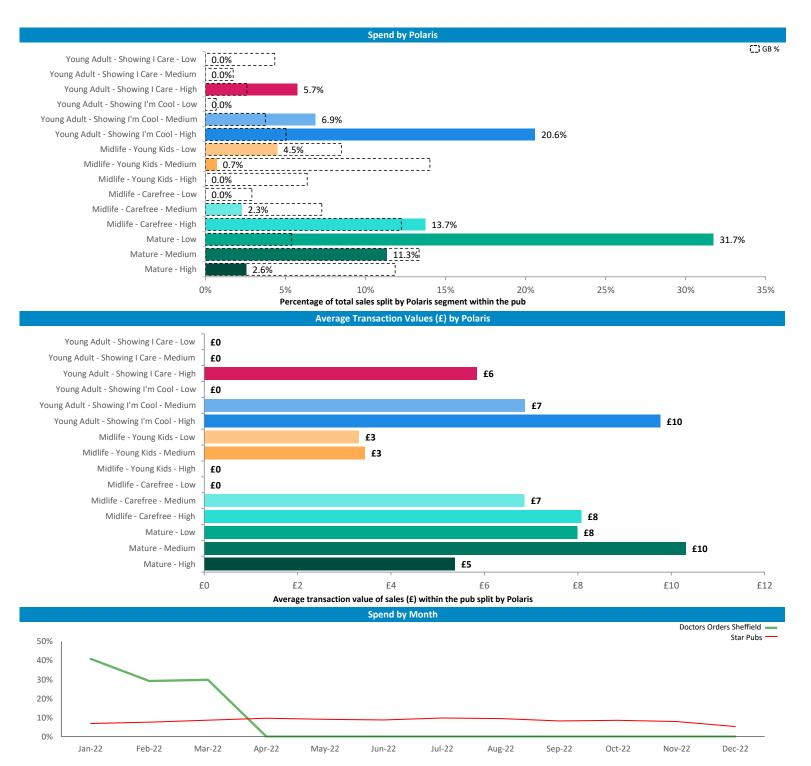




### **Transactional Data Summary - Doctors Orders Sheffield**



© 2023 CACI Limited and all other applicable third party notices (Reward Insight) can be found at www.caci.c

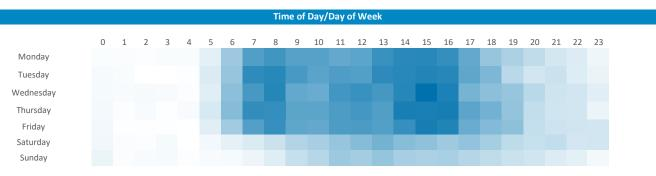




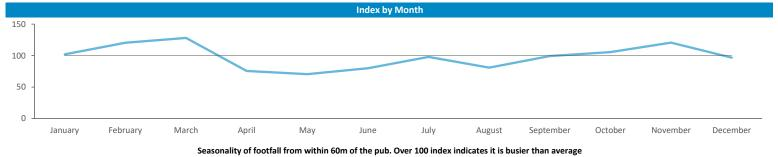
# Mobile Data Summary - Doctors Orders Sheffield

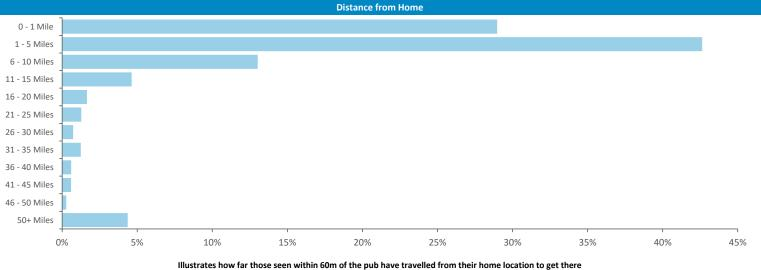


© 2023 CACI Limited and all other applicable third party notices (©2022, Digital Envoy. All Rights Reserved) can be found at www



Time of day and day of week busyness from within a 60m radius of the pub calculated using GPS data





Young Adult - Showing I Care - Low Young Adult - Showing I Care - Medium Young Adult - Showing I Care - High Young Adult - Showing I'm Cool - Low Young Adult - Showing I'm Cool - Medium Young Adult - Showing I'm Cool - High Midlife - Young Kids - Low Midlife - Young Kids - Medium Midlife - Young Kids - High Midlife - Carefree - Low Midlife - Carefree - High Midlife - Carefree - High Midlife - Carefree - High Mature - Low

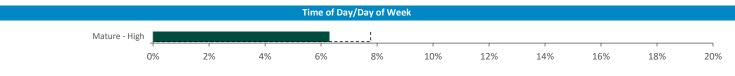
	Polaris Plus Profile
	7
V	
1	
h	
N	
n	
h	
÷.,	
w	J
2	
	ا
6	
1	
	+
V	
n	
ſ	
v	
-	
n	



# Mobile Data Summary - Doctors Orders Sheffield



© 2023 CACI Limited and all other applicable third party notices (©2022, Digital Envoy. All Rights Reserved) can be found at www.cac



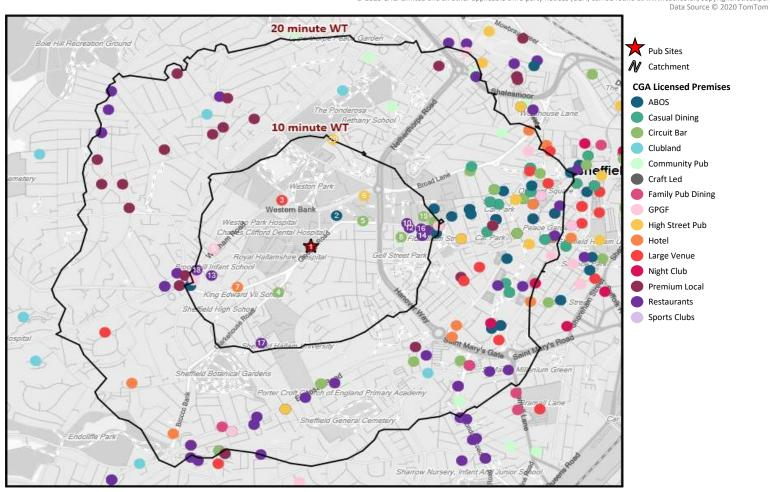
Polaris profile of people passing within 60m of the pub, these represent the potential customers walking past the door





# **CGA Summary - Doctors Orders Sheffield**

© 2023 CACI Limited and all other applicable third party notices (CGA) can be found at www.caci.co.uk/copyrightnotices.pdf



#### Nearest 20 Pubs

Ref. Name	Postcode	Operator	Segment	Distance (miles)
1 Doctors Orders	S 10 2JD	Star Pubs & Bars	Premium Local	0.0
2 University Of Sheffield	S 10 2TG	Independent Free	ABOS	0.2
3 Weston Park Museum	S 10 2TP	Independent Free	Large Venue	0.2
4 Francis Newton	S 10 2LA	Wetherspoons GB	Circuit Bar	0.2
5 Harley	S 10 2HW	Mitchells & Butlers	Circuit Bar	0.2
6 University Arms	S 3 7HG	Independent Free	High Street Pub	0.3
7 Rutland Hotel	S 10 2PY	Independent Free	Hotel	0.3
8 Bath Hotel	S 3 7QL	Independent Free	Circuit Bar	0.3
9 Nottingham House	S 10 2SR	Trust Inns Limited	GPGF	0.3
10 K Pasa	S 10 2HS	Independent Free	High Street Pub	0.4
10 Quetal Restaurant	S 10 2HS	Independent Free	Restaurants	0.4
12 Beju	S 10 2GW	Independent Free	Restaurants	0.4
13 Buon Cibo	S 10 2PL	Independent Free	Restaurants	0.4
14 Revolution	S 1 4JB	<b>Revolution Bars Group</b>	ABOS	0.4
14 Ginseng	S 1 4JB	Independent Free	Restaurants	0.4
16 Piccolos Restaurant	S 3 7RX	Independent Free	Restaurants	0.4
17 Curators House	S 10 2LR	Independent Free	Restaurants	0.4
18 Butcher & Catch	S 10 2SP	Independent Free	Restaurants	0.4
19 Red Deer	S 14DD	Star Pubs & Bars	Circuit Bar	0.4
20 Dam House Bar & Restaurant	S 3 7NZ	Independent Free	High Street Pub	0.4